

DESIGN INSIGHT

Development of a PPE visor for female healthcare workers

Gabriella Jones¹, Francesco Luke Siena¹, Matthew Watkins², Philip Breedon³

- 1. Product Design Department, School of Architecture, Design and the Built Environment, Nottingham Trent University, Nottingham, UK
- 2. Engineering Department, School of Science & Technology, Nottingham Trent University, Nottingham, UK
- Medical Engineering Design Research Group, Engineering Department, School of Science & Technology, Nottingham Trent University, Nottingham, UK

To Cite: Jones G, Siena FL, Watkins M, Breedon P. Development of a PPE visor for female healthcare workers. JHD. 2021;6(3):440–447. https://doi.org/10.21853/JHD.2021.145

Corresponding Author:

Luke Siena
Product Design Department,
School of Architecture, Design and the
Built Environment
Nottingham Trent University,
Nottingham, UK
luke.siena@ntu.ac.uk

Copyright:

©2021 The Authors. Published by Archetype Health Pty Ltd. This is an open access article under the CC BY-NC-ND 4.0 license.

SUMMARY

During the COVID-19 pandemic the demand for personal protective equipment (PPE) has increased dramatically. However, the lack of PPE designed specifically for women is leaving many without adequate protection, as current "universal" solutions fail to address female healthcare workers' varied needs. Instead, current solutions present users with a host of problems, including discomfort, hindrance, incompatibility with other wearable items, and adjustment difficulties. This paper explores and reflects upon the design thinking approach used to develop a PPE visor for female healthcare workers while following a user-centred design approach/methodology.

Key Words

COVID-19; Design thinking; Design for women; Healthcare professionals; Personal protective equipment

INTRODUCTION & BACKGROUND

In 2020, the demand for personal protective equipment (PPE) increased drastically due to the COVID-19 pandemic, particularly in the healthcare sector because frontline workers were in close, daily contact with patients who may be infected. Unfortunately, among the many infections and deaths recorded due to COVID-19, a number of infections have occurred in healthcare workers, with infections accounting for 9%–13% of the total confirmed COVID-19 cases in some European countries in the early stages of the pandemic, and with several deaths being recognised as a result of the inadequate provision of PPE.¹

Despite the vast quantities of PPE totaling over 3.5 billion items² sourced by the UK's Department For Health & Social Care (DHSC) and supplied to healthcare services in England during the pandemic, some healthcare workers were still not adequately provided for, which was especially evident in March 2020 at the start of the pandemic in the UK.³ The maker community tried to help plug the gap by contributing to the production of PPE, especially face shields/visors in the fight against COVID-19⁴. However, leading healthcare ergonomists and behavioral experts have recognized significant human factor issues have arisen due to working in PPE during the COVID-19 pandemic, especially for female healthcare workers.⁵ Most PPE is produced in



standard "universal" sizes, however, typically this PPE has been designed based on the measurements of the average male, leaving those with smaller/unique proportions without suitable protection, particularly women.

Healthcare professionals, experts, and unions have noted that poorly fitting equipment is risking lives, especially those of female healthcare workers. A frontline healthcare worker interviewed by The Guardian⁶ described how they feel that "PPE is designed for a 6-foot 3-inch bloke built like a rugby player" due to how poor fitting the equipment is. Furthermore, a case report by Vidua et al.⁷, reported significant adverse effects caused by PPE such as feeling excessively hot, nausea, headaches, neck spasms, fatigue, nervousness, dizziness, enhanced perspiration, dyspnoea, dehydration, facial redness, amongst others.

Building on this need for an adjustable low-cost face shield/visor for female health professionals, this paper reflects upon the design thinking approach used to develop VI-GUARD, an adjustable face shield (Figure 1), which has been designed using user-centred design activities to address the lack of female-specific PPE.

Figure 1: VI-GUARD adjustable face shield designed to address the lack of female-specific PPE



SUMMARY

Using the Stanford design thinking approach⁸ of empathise, define, ideate, prototype, and test, the development of a PPE visor specifically for female healthcare workers required a range of



research and design activities. To begin, we conducted empathic research (Figure 2) using several face shields and visors readily available within the National Health Service to identify key design flaws with existing devices. We conducted detailed product teardowns and documented the assembly (for use) and disassembly (for disposal) processes.

Nose feature incompatible with glasses Elastic slipping Distance between shield and glasses Shield hitting

Figure 2: Empathic research using face shield to identify key design flaws and issues*

Next, secondary research methods involved the completion of a literature review, market research, ergonomic and anthropometric research (to define female anatomical data), and materials and manufacturing research. We conducted primary research activities to obtain a full understanding of female healthcare workers' perspectives. We conducted eight interviews with female healthcare workers based around face shields/visors to obtain the perspectives and opinions across different scenarios (Table 1); we also completed a survey of 70 participants to gain insights into PPE usage and problems (Table 2). We formed product evaluation groups, which reaffirmed complaints about pressure from headbands, the distance of the shield from the face, how secure visors felt, and the issues surrounding nose features.

Upon completion of the empathise stage, we defined key design criteria, and produced a product design specification. The ideate stage followed where a significant number of concepts (30 +) were generated, and initial models prototyped resolving the defined problems; our target demographic reviewed and tested many of the initial prototypes and designs. We produced multiple prototypes, combining rapid prototyping techniques and digital manufacturing tools. We tested numerous

^{*} The individual modelling in Figure 2 granted the authors permission to use her images in this paper.



prototypes iterations leading to the production of the final VI-GUARD solution (Figure 3). To prepare for implementation, we designed an instruction manual (Figure 4) using an infographic approach and tested it to ensure the developed solution could be easily assembled and disassembled.

Table 1: Summary of key quotes from interviews with female healthcare workers about face shields/visors

Key Theme	Key Quote	Reflections
Fit, Comfort,	"They're too big, they're too wide	Highlights improper sizing and the
Materials	and they're rough against your	need for a suitable headband
	forehead." - Respiratory Nurse	shape and material.
Adjustment	"Adjusting it is really annoying." -	Identifies the need for easy-to-use
Mechanism	Healthcare Assistant	adjustment method.
Comfort,	"Too much going on around the	Improvements in headband and
Adjustment	back of your head." - Respiratory	adjustment methods are required.
Mechanism	Nurse	
Adjustment	"The straps break all the time" -	More robust, repairable, or
Mechanism	Midwife	modular strap design needed.
Vision	"It's not as clear (to see)." - Sexual	Identification of the most suitable
	Health Nurse	visor material is required.
Vision,	"Steams up quite regularly." -	Identification of most suitable
Temperature	Healthcare Support Worker	visor material is required.
		Concepts should avoid steaming
		up.
Temperature,	"They make your forehead	Solution should avoid steaming
Hygiene	sweaty." - Midwife	up. Potential need for
		washable/wipeable headband
		identified.
Fit	"it's quite long on me" -	Highlights potential need for
	Occupational Therapist	adjustable shield height.
	"(the visors) don't come down very	
	far." - Deputy Lead Nurse	
Comfort,	"Biggest bugbear for me was the	Highlights need for
Materials	foam." - Deputy Lead Nurse	detachable/optional foam (if
		incorporated).

The manufactured final solution (Figure 3) used two small additively manufactured components (2 x hooks) in combination with an elastic strap, a laser cut headband of 0.25mm clear polyethylene terephthalate (PET), foam spacers x 2, a PET main visor, and a selection of adhesive strips. An optional foam pad to be attached to the head band is also provided. The combined dimensions of the designed adjustable solution resolves many of the issues identified during the empathise stage of the process, including the elastic slipping, mask/nose security issues, freedom of movement, and the distance between the shield and glasses (if worn). In addition, the PPE visor is designed to be self-assembled; accompanying instructions have been designed and tested within the demographic to allow for easy assembly and disassembly of individual components to allow for recycling of individual components.



Table 2: Summary of key findings from a seventy-person survey on visor usage

Question Theme	Key Points	Reflections
Other items worn alongside a visor?	A maskFace mask, glovesSurgical mask, apron, gloves	The majority of answers highlighted or discussed issues with masks and their compatibility to face visors.
Problems with a visor?	 Rubbing It is too long Steaming up Headache Flimsy & Loose 	Numerous issues were identified, many of which related specifically to the comfort, fit, security and steaming up of existing face shields/visors.
Positive aspects of a visor?	Not reallyFairly unobtrusiveFeeling safeComfortable	There were some positives to highlight from the use of PPE with issues not effecting some users of the equipment. Adaptability however was highlighted as especially important.
Length of time a visor is worn for?	10-15-minute spellsIn hour bursts8 hours13 hours	It is clear that the length of time a face shield is used varies considerably. Some users donning/doffing repeatedly, others wearing for extended periods.
Suggested improvements to visors?	 More robust Fog proof Easier to adjust Increase security Removable sponge 	Many answers reaffirmed the interview findings regarding durability, temperature, correct fit and hygiene, amongst other key issues.

Figure 3: Final prototype of the VI-GUARD adjustable face shield*



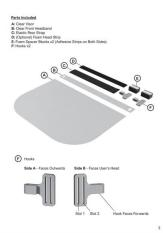


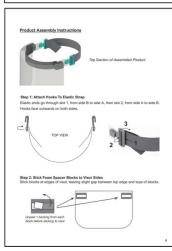
^{*} The individual modelling in Figure 3 granted the authors permission to use her images in this paper.

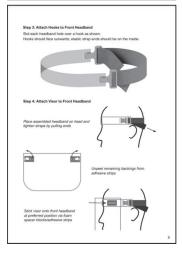
Figure 4: VI-GUARD infographic instruction manual













LESSONS LEARNED

Critically, through the use of design thinking and user-centred design activities incorporating ergonomic and anthropometric data specific to the female demographic, an adjustable PPE solution has been produced that is fit for purpose. Selected feedback from stakeholders included:

- "Having the adjustability factor allows the shield to be fully personal and provides comfort." (P1)
- "The strap of the visor was much more comfortable than what I have used before. It was easily adjustable, so it didn't slip down" (P2)
- "The strap across your forehead didn't dig in, which is what I've found with a lot of other visors. It didn't mist up, so it was really easy to see, and you didn't have to keep wiping it down." (P3)
- The visor was really easy to put together. I thought the instructions were clear and simple enough that it did not take too long. I thought it was really handy, and it seemed easy to clean as well." (P4)
- "I like that fact that the different parts of the visor were easily replaceable if they were to break, or they were to get dirty." (P5)

Designing for multiple stakeholders working in a variety of different healthcare settings has been challenging. Many of the female healthcare workers wanted different outputs based on their specific role within the healthcare setting. Achieving a one-size-fits-all solution was therefore very



difficult, but through the production of the build-your-own-visor approach using multiple components that can be individually replaced, the user can choose which components to attach to the visor, but also cut or resize components to their desired needs. Significantly, as the designed product can be easily disassembled, individual components can be replaced or easily disposed of.

In conclusion, we cannot overstate the importance of using a multidisciplinary research and design process and an interdisciplinary design team. Working alongside a variety of healthcare professionals has enabled an optimal modular solution to be produced. Finally, working in multidisciplinary design teams consisting of product designers, design engineers, materials/textile experts, and healthcare professionals has enabled a desirable solution to be produced. We strongly recommend using multidisciplinary design teams in the development of future medical devices.

DESIGN INSIGHT

This paper presents an excellent example of incorporating the design thinking process to solve a previously unrecognised problem! As a practicing industrial designer and educator who teaches design thinking, I am excited to see this implementation of design process.

Empathic research allows people to see from perspectives different than their own, gain deeper understandings of their users, explore the space, and use divergent thinking to find and identify problems. Incorporating observations of and conversations with a small group of users is a powerful tool to help unpack and discover the issues the female healthcare workers encountered in their extensive use of PPE during the pandemic. The additional online survey of users and secondary research provided this team with a good foundation to define and develop a new type of product that was mass-produced and also make it customisable to fit a wide variety of women. Prototyping and testing their design with real users allowed them to create a product that met their unique needs and was well accepted by female healthcare workers.

Design thinking is not just for designers, but for the entire multidisciplinary team, including the users. It provides a framework that helps their collaboration become more powerful and adds greater value to the product outcome for their user group.

Joyce Thomas, MFA, IDSA Assistant Professor of Industrial Design School of Industrial and Graphic Design Auburn University Auburn, Alabama 36849

REFERENCES

- 1. Thomas JP, Srinivasan A, Wickramarachchi CS, et al. Evaluating the national PPE guidance for NHS healthcare workers during the COVID-19 pandemic. *Clinical Medicine*. 2020 May;20(3):242. Doi: 10.7861/clinmed.2020-0143
- 2. GOV.UK. 2020. Personal protective equipment (PPE) strategy: stabilise and build resilience. [online]. [Accessed 2021 July 11]. Available at:



https://www.gov.uk/government/publications/personal-protective-equipment-ppe-strategy-stabilise-and-build-resilience/personal-protective-equipment-ppe-strategy-stabilise-and-build-resilience

- 3. Mantelakis A, Spiers HV, Lee CW, et al. Availability of personal protective equipment in NHS hospitals during COVID-19: a national survey. *Annals of Work Exposures and Health*. 2021 Jan;65(1):136–40. Doi: 10.1093/annweh/wxaa087
- 4. Larrañeta E, Dominguez-Robles J, Lamprou DA. Additive manufacturing can assist in the fight against COVID-19 and other pandemics and impact on the global supply chain. 3D Printing and Additive Manufacturing. 2020 Jun 1;7(3):100–3. Doi: 10.1089/3dp.2020.0106
- 5. Hignett S, Welsh R, Banerjee J. Human factors issues of working in personal protective equipment during the COVID-19 pandemic. *Anaesthesia*. 2021 Jan;76(1):134–5. Doi: 10.1111/anae.15198
- 6. Topping, A., 2020. Sexism on the Covid-19 frontline: 'PPE is made for a 6ft 3in rugby player'. [online]. [Accessed 2021 July 11]. Available at: https://www.theguardian.com/world/2020/apr/24/sexism-on-the-covid-19-frontline-ppe-is-made-for-a-6ft-3in-rugby-player
- 7. Vidua RK, Chouksey VK, Bhargava DC, Kumar J. Problems arising from PPE when worn for long periods. *Medico-Legal Journal*. 2020 Nov;88(1S):47–9. Doi: 10.1177/0025817220935880
- 8. Hasso P. 2010. An Introduction to Design Thinking. [online]. [Accessed 2021 July 19]. Available from: https://web.stanford.edu/~mshanks/MichaelShanks/files/509554.pdf

ACKNOWLEDGEMENTS

The authors would like to thank and acknowledge the support of the Product Design Department and the School Of Architecture Design and the Built Environment technical teams throughout the duration of this project.

PEER REVIEW

Not commissioned. Externally peer reviewed.

CONFLICTS OF INTEREST

The authors declare that they have no competing interests.

FUNDING

None

ETHICS COMMITTEE APPROVAL

Ethics approval for this project was received from Nottingham Trent University via the School of Architecture Design & the Built Environments School Ethics Committee online checklist and quiz resource on October 14, 2020.