# **ARTICLE IN PRESS**

International Journal of Clinical and Health Psychology (xxxx) xxx, xxx



ORIGINAL ARTICLE

# Active school travel is associated with fewer suicide attempts among adolescents from low-and middle-income countries

Si-Tong Chen<sup>a,b</sup>, Tianyou Guo<sup>a</sup>, Qian Yu<sup>a</sup>, Brendon Stubbs<sup>c,d</sup>, Cain Clark<sup>e</sup>, Zhihao Zhang<sup>a</sup>, Mingyue Zhu<sup>a</sup>, Md Mahhub Hossain<sup>f</sup>, Albert Yeung<sup>e,g</sup>, Mark D. Griffiths<sup>h</sup>, Liye Zou<sup>a,\*</sup>

<sup>a</sup> Exercise and Mental Health Laboratory, Institute of Mental Health, School of Psychology, Shenzhen University, China <sup>b</sup> Institute for Sport and Health, Victoria University, Melbourne, Australia

<sup>c</sup> Institute of Psychiatry, Psychology and Neuroscience, King's College London, De Crespigny Park, London SE5 8AF, UK

<sup>d</sup> South London and Maudsley NHS Foundation Trust, Denmark Hill, London SE5 8AZ, UK

<sup>e</sup> Centre for Intelligent Healthcare, Coventry University, United Kingdom

<sup>f</sup> Department of Health Promotion and Community Health Sciences, School of Public Health, Texas A&M University, USA

<sup>g</sup> Depression Clinical and Research Program, Department of Psychiatry, Massachusetts General Hospital and Harvard Medical School, Boston, USA

<sup>h</sup> Psychology Department, Nottingham Trent University, United Kingdom

Received 3 September 2020; accepted 2 November 2020

KEYWORDS Active travel; Mental health; Suicidality; Low and middle income;

Ex post facto study.

travel (AST) and suicide attempts among adolescents in low- and middle-income countries (LMICs). Method: We used the data from the Global School-based Health Survey, including 127,097 adolescents aged 13-17 years from 34 LMICs. A self-reported survey was used to collect data on AST and suicide attempts as well as some variables. Multivariable logistic regression was performed to assess the association between AST and suicide attempts. A meta-analysis with random effects was undertaken to identify the difference in the association between AST and suicide attempts. Results: Across all the adolescents, the prevalence of AST was 37% and the prevalence of suicide attempts was 11.60%. Adolescents who engaged in AST were less likely to have suicide attempts irrespective of gender. The country-wise analysis indicated a large inconsistency in the association between AST and suicide attempt across the countries. Conclusions: AST would appear to be a protective factor for reducing suicide attempts among adolescents. However, the association between AST and suicide attempts varied greatly across the countries. Future studies should confirm the association between AST and suicide attempts. © 2020 Asociación Española de Psicología Conductual. Published by Elsevier Espa?a, S.L.U. This is an open access article under the CC BY-NC-ND license (http://creativecommons.org/ licenses/by-nc-nd/4.0/).

Abstract Background/Objective: This study explored the association between active school

\* Corresponding author at: Exercise and Mental Health Laboratory, School of Psychology, Shenzhen University, 518060 China. *E-mail address*: liyezou123@szu.edu.cn (L. Zou).

#### https://doi.org/10.1016/j.ijchp.2020.11.001

1697-2600/© 2020 Asociación Española de Psicología Conductual. Published by Elsevier Espa?a, S.L.U. This is an open access article under the CC BY-NC-ND license (http://creativecommons.org/licenses/by-nc-nd/4.0/).

# **ARTICLE IN PRESS**

#### PALABRAS CLAVE

Desplazamientos escolares activos; Salud mental; Suicidio; Ingresos bajos y medios; Estudio ex post facto.

# Desplazamientos escolares activos reducen intentos de suicidio de jóvenes de países con ingresos bajos y medios

Resumen Objetivo: Se exploró la asociación entre desplazamientos escolares activos (AST, por sus siglas en inglés) e intentos de suicidio entre adolescentes en países de ingresos bajos y medios. Método: Se utilizaron datos de la Global School-based Health Survey, que incluyó a 127.097 adolescentes de 13 a 17 años de 34 países de ingresos bajos y medios. Se utilizó una encuesta autoinformada para recopilar datos sobre AST e intentos de suicidio, así como otras variables. Se realizó una regresión logística multivariable para evaluar la asociación entre AST e intentos de suicidio. Se realizó un metanálisis con efectos aleatorios para identificar la diferencia en la asociación entre AST e intentos de suicidio. Resultados: La prevalencia de AST fue del 37% y la prevalencia de intentos de suicidio fue del 11,60%. Los adolescentes que participaron en AST tenían menos probabilidades de tener intentos de suicidio independientemente del sexo. El análisis por países indicó una gran inconsistencia en la asociación entre AST e intento de suicidio. Conclusiones: AST parece ser un factor protector para reducir los intentos de suicidio entre adolescentes. Sin embargo, la asociación entre AST e intentos de suicidio varió mucho entre países. Estudios futuros deberían confirmar la asociación entre AST e intentos de suicidio. © 2020 Asociación Española de Psicología Conductual. Publicado por Elsevier Espa?a, S.L.U. Este es un art?culo Open Access bajo la licencia CC BY-NC-ND (http://creativecommons.org/ licenses/by-nc-nd/4.0/).

Suicide among school-aged children and adolescents represents the second biggest contributor to global mortality, with more than 200,000 deaths recorded (World Health Organization, 2019). Approximately 80% of suicidal cases among adolescents occur in low- and middle-income countries (LMICs; Organization World Health, 2019). Notably, a history of previous suicide attempts represents one of the strongest predictors of further suicide attempts and completed suicide, and this association has been previously reported in some studies that included young populations (Bostwick, Pabbati, Geske, & McKean, 2016). Therefore, identifying potentially modifiable risk factors (e.g., behavioral, social, and psychological) to reduce suicide attempts among adolescents is a public health priority, particularly in LMICs (Geng et al., 2020; Jacob, Stubbs, Firth et al., 2020; Jacob, Stubbs, & Koyanagi, 2020; Lew et al., 2020; Smith et al., 2020; von Brachel et al., 2019).

A large body of data, collated over previous decades, has demonstrated well-established associations between lifestyle factors (e.g., physical activity [PA], sedentary behavior, and sexual behavior) and suicide attempts (Felez-Nobrega et al., 2020; Jacob, Stubbs, Firth et al., 2020; Smith et al., 2020; Vancampfort et al., 2019). Some studies have focused on the role of PA in preventing suicide attempts, with one meta-analysis indicating that active participation in PA can be a protective factor against suicide attempts among adolescents (Vancampfort, Hallgren et al., 2018). For example, a US study with an adolescent sample (N = 13,583) found that students who reported exercising 4 to 5 days per week had significantly lower odds of suicide attempts than those who exercised 0 to 1 day per week (Sibold et al., 2015). In addition, Felez-Nobrega et al. (2020) reported that a higher level of habitual PA was less likely to be associated with suicide attempts (odds ratio = 0.78, 95% CI: 0.70-0.86) in boys, but not girls. Conversely, some studies have indicated that PA does not have any protective

effect on suicide attempts among adolescents. For example, a large-scale US study (N = 65,182 middle-school students) found no association between overall PA levels and suicide attempts (Southerland et al., 2016). Chinese researchers also reported similar findings and concluded that increased PA might not be a protective factor against suicide attempts (Tao et al., 2007). Counter-intuitively, one study reported that frequent high-intensity PA might be associated with an increased odds for suicide attempts among Korean adolescents (Lee et al., 2013). These differing results might due to the type of PA engaged or respective contexts. Against this background, it is urgently needed explore the clear associations between some specific types of PA and suicide attempts among adolescents. Explorations of this research issue would be valued because the evidence can provide more practical implications and effective strategies for suicide preventions. Furthermore, considering the complexity of PA, identifying its components with positive roles in reducing suicide attempts is critically valuable.

Active school travel (AST; i.e., walking or riding bicycles between home and school), is an important component of PA that commonly occurred in daily life, particularly among adolescents (Aubert et al., 2018; Tremblay et al., 2016). It is well-known that AST is associated with numerous physical health benefits among youths such as improvements in, or maintenance of, body composition and cardiorespiratory fitness (Lubans, Boreham, Kelly, & Foster, 2011; Schoeppe, Duncan, Badland, Oliver, & Curtis, 2013). Recently, both Eastern and Western researchers have started to investigate the association of AST with mental health outcome, suggesting that children and adolescents engaging in AST have lower odds of developing mental problems like depression (Gu & Chen, 2020; Sun et al., 2015). Because of the potential psychological benefits resultant from AST (Edward et al., 2017), especially in reducing depression which is one of the key predictors of suicide attempts (Klonsky et al.,

Please cite this article in press as: Chen, S. -T., et al. Active school travel is associated with fewer suicide attempts among adolescents from low-and middle-income countries. *International Journal of Clinical and Health Psychology* (xxxx), https://doi.org/10.1016/j.ijchp.2020.11.001

2

2016), it is conceivable that AST could be an effective approach in regulating such predictors (e.g., depression, anxiety, and loneliness) that are closely associated with greater odds of suicide attempts among children and adolescents (Aubert et al., 2018; Koyanagi et al., 2019; Pengpid & Peltzer, 2019; Sharma et al., 2015), leading to a reduced probability of committing suicide. However, little research has directly established association between AST and suicide attempts among school-based children and adolescents who experience multifaceted pressures including academic stress and problems in interpersonal relationships. Furthermore, there is an absence of multi-country and LMIC research investigating associations between AST and suicide attempts. Owing to the rising number of suicides in LMICs in recent years (Nunez-Gonzalez et al., 2018), more feasible ways to prevent adolescent suicide attempts is needed.

Indeed, if the veracity of the association between AST and suicide attempts can be demonstrated, more effective and efficient interventions, for preventing suicide could be implemented. Therefore, given the dearth of research, the present study investigated the relationship between AST and suicide attempts by using data from 34 LMICs from the World Health Organization regions.

#### Method

#### Participants

Publicly available data from the Global School-based Student Health Survey (GSHS) were analyzed in this study. Details on this survey can be found at http://www.who. int/chp/gshs and http://www.cdc.gov/gshs, respectively. Briefly, the GSHS was jointly developed by the World Health Organization and the United States Centers for Disease Control and Prevention and other United Nations allies. The core aim of the survey was to assess and quantify risk and protective factors of major non-communicable diseases. The survey used a standardized two-stage probability sampling design for the selection process within each participating country. For the first stage, schools were selected with probability proportional to size sampling. The second stage involved the random selection of classrooms that included students, within each selected school. All students in the selected classrooms were eligible to participate in the survey, and data collection was performed during one regular class period. The questionnaire was translated into the local language in each country and consisted of multiple-choice response options. Students recorded their responses on computer scannable sheets. All GSHS surveys were approved, in each country, by both a national government administration (most often the Ministry of Health or Education) and an institutional review board or ethics committee. Student privacy was protected through anonymous and voluntary participation, and informed consent was obtained, as appropriate, from the students, parents, and/or school officials. Data were weighted for non-response and probability selection. From all the publicly available data, we selected all datasets that included the variables pertinent to our analysis. If there were more than two datasets from the same country during this period, we chose the most recent dataset. A total of 34 countries were included in the current study, and, based on the World Bank classification at the time of the survey, all countries were classed as LMICs. Data were nationally representative for all countries, with the exception of some countries. The characteristics of each country, including the sample size and the response rate are provided in Table 1.

#### Measures

Active school travel was assessed by a single question: "How many days did you walk or ride a bicycle to and from school during the past 7 days?". Participants self-reported their responses according to their actual situations (responses: 0-7 days, as integers). Participants having 5 days or more for walking or cycling were regarded as being active, whereas those not reporting 5 days or more for walking or cycling were regarded as being passive. The rationale for selecting 5 days or more, is that adolescents across different countries normally have a minimum of 5 days for schooling per week, which is in line with our previous (as yet unpublished) studies.

Suicide attempts were assessed by the question "During the past 12 months, how many times did you actually attempt suicide?", and was defined as at least one suicide attempt in the past 12 months, which is in line with previous research (Felez-Nobrega et al., 2020).

Gender, age, physical activity, sedentary behavior, presence of close friends, anxiety-induced insomnia, fruit and vegetable intake, fast food consumption, and alcohol consumption, as well as food insecurity, were used as control variables in the analysis, based on previous studies. To assess levels of physical activity, questions that represented the PACE + Adolescent Physical Activity Measure were asked, which has been shown to be reliable and valid Questions were asked to ascertain the number of days where at least 60 minutes of physical activity during the past 7 days, not including physical activity during physical education or gym classes, was achieved (Prochaska et al., 2001). Sedentary behavior was assessed with the question ''How much time do you spend during a typical or usual day sitting and watching television, playing computer games, talking with friends, or doing other sitting activities?" with answer options: < 1, 1-2, 3-4, 5-6, 7-8, or > 8 h/day. The presence of close friends was defined as having at least one close friend. Anxiety-induced insomnia was assessed with the question: "During the past 12 months, how often have you been so worried about something that you could not sleep at night?" with answer options: 'never', 'rarely', 'sometimes', 'most of the time', and 'always'. Those who answered 'most of the time' or 'always' were considered to have anxiety-induced insomnia.

As in previous research using the GSHS datasets (Felez-Nobrega et al., 2020; Prochaska et al., 2001; Vancampfort, Stubbs et al., 2018), food insecurity was treated as a proxy for socioeconomic status as no variables on socioeconomic status were included in the GSHS datasets. Food insecurity was assessed by the question ''During the past 30 days, how often did you go hungry because there was not enough food in your home?'' Answer options were in five categories:

Table 1         Sample characteristics by each country included in this study.
--

Country	Year	n	Active school travel <sup>a</sup>	Suicide attempt <sup>b</sup>		
Overall		127,097	37%	11.60%		
Argentina	2014	23,063	47%	16.40%		
Bangladesh	2014	2,552	53.10%	6.80%		
Belize	2011	1,399	42.20%	14.40%		
Benin	2016	1,311	68.50%	13.20%		
Bolivia	2012	2,905	41.60%	20.80%		
Cambodia	2013	2,660	52.70%	7%		
Dominican Republic	2016	1,064	42.20%	16.60%		
El Salvador	2013	1,620	42.90%	13.30%		
Fiji	2016	2,582	27.70%	11.10%		
Ghana Junior High	2012	1,086	29.30%	28.70%		
Guatemala	2015	3,301	33.30%	15.90%		
Honduras	2012	1,316	41.10%	17.50%		
Indonesia	2015	2,877	36.60%	3.70%		
Kiribati	2011	1,370	33.10%	31.50%		
_ao People's Democratic Republic	2015	3,402	30.30%	5.10%		
_ebanon	2017	3,948	14.80%	9.90%		
_iberia	2017	838	23.70%	29.30%		
Malaysia	2012	24,274	33%	6.70%		
Mauritius	2017	2,575	28.80%	12.80%		
Nongolia	2013	4,233	63.70%	9.60%		
Mozambique	2015	996	18.30%	16.90%		
Namibia	2013	2,779	31.10%	25.90%		
Nepal	2015	5,166	40.60%	10.10%		
Peru	2010	2,559	47.30%	17.20%		
Philippines	2015	7,367	29.70%	16.80%		
Samoa	2011	1,370	23.90%	61%		
Solomon Islands	2011	977	27.80%	35.50%		
Sri Lanka	2016	2,934	41.60%	6.80%		
Suriname	2016	1,520	32.20%	11.40%		
Thailand	2015	4,375	26.90%	13.30%		
Timor-Leste	2015	2289	12.80%	9.60%		
Tonga	2017	2,126	28.70%	15.20%		
United Republic of Tanzania	2014	2,559	24.60%	10.40%		
Vanuatu	2016	1,704	31.20%	22.50%		

Notes. <sup>a</sup> Having walked or cycled to school at least 5 days per week. <sup>b</sup> Having at least one suicide attempt during the past 12 months.

"never", "rarely", "sometimes", "most of the time" and "always".

#### Statistical analyses

All statistical analyses were performed using R (version 3.6.1, 2019). Descriptive analysis was used to calculate the prevalence of AST (defined as occurring at least 5 days a week) and suicide attempt (defined as at least once over the past 12 months). The prevalence of AST and suicide attempts by country were also calculated. Multivariable logistic regression analysis was utilized to assess the association between AST and suicide attempts (overall, by gender and country). The variables of AST and suicide attempt were treated as binary. The regression analysis was adjusted for gender, age, food insecurity, presence of close friends, anxiety-induced insomnia, fruit and vegetable intake, fast food consumption, alcohol consumption, physical activity and sedentary behavior, as well as country,

with the exception of the gender-stratified and country-wise analyses which were not adjusted for gender and country, respectively. To assess the level of between-country heterogeneity, the Higgin's  $I^2$  statistic was calculated based on country-wise estimates. This represents the degree of heterogeneity that is not explained by sampling error with a value of < 40% often considered as negligible, and 40-60% as moderate heterogeneity (Higgins & Thompson, 2002). A pooled estimate was obtained by combining the estimates for each country into a random effect meta-analysis. All variables were included in the regression analyses as categorical variables, with the exception of age and PA which were treated as continuous variables. Less than 3.80% of the data were missing for all the variables used in the analysis. Complete case analysis was conducted, and Taylor linearization methods were used in all analyses to account for the sample weighting and complex study design. Results from the logistic regression analyses are presented as odds ratios with 95% confidence intervals (CIs), and the statistical significance level was set at p < .05, a priori.

Active school travel is associated with fewer suicide attempts among adolescents from low-and middle-income countries 5

### Results

The final sample included 127,097 adolescents aged 13-17 years (mean age = 14.60 years, SD = 1.20; 52% male). The sample of each country ranged from 838 (Liberia) to 24,274 (Malaysia) as provided in Table 1. Overall, the prevalence of AST and suicide attempts was 37% (5 or more days for walking or biking) and 11.60% (having at least one suicide attempt), respectively. The prevalence rates varied greatly across the included countries: AST: 12.80% (Timor-Leste) to 68.50% (Benin), suicide attempts: 3.70% (Indonesia) to 61% (Samoa).

Fig. 1 shows the prevalence of suicide attempts by being active and passive in school travel, respectively. Specifically, in the samples with AST, the prevalence of having at least 1 suicide attempt was 9.20%, which was lower than passive in school travel counterparts (12.90%).

Table 2 details the association between AST and suicide attempts in the samples. In the fully adjusted model, adolescents with AST were less likely to attempt suicide (OR = 0.82, 95% CI: 0.75-0.90, p < .001). Among boys, those who had AST also had a lower odds ratio for suicide attempts (OR = 0.76, 95% CI: 0.64-0.90, p < .005). A similarly significant relationship was also observed in girls (OR = 0.87, 95% CI: 0.78-0.98, p < .05). More information on the associations between other variables and suicide attempts can be found in Table 2.

Country-wise analysis showed that AST was significantly and negatively associated with suicide attempts in all countries (Fig. 2). The pooled OR (95% CI), obtained by meta-analysis with random effects, was 0.86 (0.79-0.92) with large between-country inconsistencies. Of all the 34 included countries, the significant relationship between AST and suicide attempts was observed in 8 countries (Mongolia, Philippines, Vanuatu, Honduras, Ghana, Suriname, Nepal, and Lao People's Democratic Republic).

### Discussion

In relation to the putative role of PA (including AST) in mood regulation, to the best of our knowledge, no previous study has ever directly explored the association between AST and suicide attempts among school-based children and adolescents. Therefore, given the paucity of evidence in this domain, we sought to delineate the relationship between AST and suicide attempts, by using data from 34 LMICs. The main findings were; (i) adolescents with AST had an 18% decrease in odds for suicide attempts, compared to those without AST among more than 127,000 adolescents aged 13–17 years from 34 LMICs; (ii) there was a large level of between-country heterogeneity in the association between AST and suicide attempts; and (iii) the association between AST and attempt suicide may not vary by gender.

This is the first study examining the association between AST and suicide attempts among LMIC adolescents aged between 13 and 17 years old. Owing to the novelty of this study on the topic (AST and suicide attempts), there was no sufficient evidence or studies for direct comparison with our study. Indeed, there are no studies available to confirm or refute the research findings in the current study. Therefore, there is an urgent need for more empirical research, to further discern the relationship between AST and suicide attempts among adolescents. Despite little supportive and comparable evidence, some plausible explanations for promising results can be posited in the given context. First, AST has been shown to negatively associate with depressive symptoms among adolescents (Gu & Chen, 2020; Sun et al., 2015), and there is evidence to suggest that the presence of depressive symptoms is an important predictor of attempted suicide. Collectively, AST may result in exercise-induced physiological changes (Bell, Audrey, Gunnell, Cooper, & Campbell, 2019; Dore et al., 2020) that are associated with improved emotion regulation ability that could alleviate depressive symptom, which in turn makes the odds for suicide attempts lower (Andermo et al., 2020; Lin et al., 2020; Vancampfort, Hallgren et al., 2018). Second, as a unique tenet of PA, AST is a multifaceted behavior interacting with social and environmental settings. Social and environmental interactions during school travel, like talking with friends, are associated with better subjective well-being (e.g., positive mood) (Edward et al., 2017; Ramanathan, O'Brien, Faulkner, & Stone, 2014), which, in turn, would likely reduce the likelihood of suicide attempts (Klonsky et al., 2016; World Health Organization, 2017). However, these effects are assumed, and more empirical evidence is needed to confirm the veracity of such claims. Another possible explanation involves bullying and victimization among adolescents. Indeed, LMIC adolescents have a greater likelihood of being bullied and victimized, compared with those living in economically advantaged countries (Alfonso-Rosa et al., 2020). Of note, some individual studies have found that adolescents with AST might be associated with lower odds of bully-victim experience (Alfonso-Rosa et al., 2020; Sampasa-Kanyinga et al., 2016). Moreover, it has been shown that bullying and victimization can cause suicide attempts, where suffering from more bullying and victimization is a contributor to suicide attempts (Koyanagi et al., 2019). Collectively, engaging in AST may reduce the risks of being bullied and victimized that may occur in school buses or other means of passive transportation, which may subsequently decrease the risks of suicidal attempts in adolescents. However, the underlying mechanism linking AST and suicide attempts warrants further investigation. In the present study, we only focused on the social and environmental interpretations for the association between AST and suicide attempts. Future studies are strongly encouraged in order to clarify the mechanistic association between AST and suicide attempts among adolescents.

Unlike the association between overall PA and suicide attempts (Felez-Nobrega et al., 2020) among adolescents (boys: negatively correlated; girls: positively correlated), the present study indicated that AST was negatively associated with suicide attempts in both boys and girls. Despite the unclear mechanisms linking overall PA and suicide attempts in girls, body dissatisfaction may be a contributory factor (Lawler & Nixon, 2011). For instance, adolescents who demonstrated low PA level have been shown to associate with body image dissatisfaction that is predictive of suicidal ideation (Kim & Kim, 2009). However, there is no evidence to show that AST has a negative role in causing other mental disorders that are positively correlated with suicide attempts. In this regard, AST could be used as a protective approach to reduce suicide attempts irre-

		Overall			Boys				Girls		
Active School Travel		OR	95% CI		OR	95% CI			OR	95% C	l
	Passive	Reference group			Reference group				Reference group		
	Active	0.82	0.75	0.90	0.76	0.64	0.90		0.87	0.78	0.98
Country											
	Argentina	Reference	Reference		Reference		Argentina	Reference	Reference		Reference
	Bangladesh	0.51	0.36	0.73	0.58		Bangladesh	0.51	0.36	0.73	0.58
	Belize	0.75	0.58	0.95	0.73		Belize	0.75	0.58	0.95	0.73
	Benin	0.74	0.52	1.04	0.89		Benin	0.74	0.52	1.04	0.89
	Bolivia	1.79	1.47	2.18	1.54		Bolivia	1.79	1.47	2.18	1.54
	Cambodia	0.61	0.48	0.79	0.54		Cambodia	0.61	0.48	0.79	0.54
	Dominican Republic	0.93	0.71	1.20	0.80		Dominican Republic	0.93	0.71	1.20	0.80
	El Salvador	1.06	0.86	1.31	0.77		El Salvador	1.06	0.86	1.31	0.77
	Fiji	0.62	0.48	0.78	0.72		Fiji	0.62	0.48	0.78	0.72
	Ghana Junior High	1.91	1.33	2.73	1.95		Ghana Junior High	1.91	1.33	2.73	1.95
	Guatemala	1.42	1.11	1.81	0.98		Guatemala	1.42	1.11	1.81	0.98
	Honduras	1.59	1.27	1.99	1.16		Honduras	1.59	1.27	1.99	1.16
	Indonesia	0.31	0.23	0.42	0.38		Indonesia	0.31	0.23	0.42	0.38
	Kiribati	3.34	2.65	4.22	3.23		Kiribati	3.34	2.65	4.22	3.23
	Lao People's	0.42	0.33	0.53	0.41		Lao People's	0.42	0.33	0.53	0.41
	Democratic Republic	0.12	0.55	0.55	0.11		Democratic Republic	0.12	0.55	0.55	0.11
	Lebanon	0.60	0.48	0.74	0.73		Lebanon	0.60	0.48	0.74	0.73
	Liberia	1.98	1.52	2.58	2.53		Liberia	1.98	1.52	2.58	2.53
	Malaysia	0.64	0.54	0.76	0.64		Malaysia	0.64	0.54	0.76	0.64
	Mauritius	0.82	0.68	0.98	0.77		Mauritius	0.82	0.68	0.98	0.77
	Mongolia	0.95	0.80	1.14	0.96		Mongolia	0.95	0.80	1.14	0.96
	Mozambigue	1.16	0.82	1.64	1.14		Mozambigue	1.16	0.82	1.64	1.14
	Namibia	1.42	1.10	1.83	1.84		Namibia	1.42	1.10	1.83	1.84
	Nepal	0.81	0.66	1.01	0.90		Nepal	0.81	0.66	1.01	0.90
	Peru	1.37	1.17	1.61	1.03		Peru	1.37	1.17	1.61	1.03
	Philippines	1.34	1.05	1.70	1.27		Philippines	1.34	1.05	1.70	1.27
	Samoa	4.21	3.11	5.70	5.77		Samoa	4.21	3.11	5.70	5.77
	Solomon Islands	2.24	1.58	3.17	2.10		Solomon Islands	2.24	1.58	3.17	2.10
	Sri Lanka	0.73	0.58	0.91	0.78		Sri Lanka	0.73	0.58	0.91	0.78

+Model IJCHP-202; No. of Pages 13

6

**ARTICLE IN PRESS** 

S.-T. Chen et al.

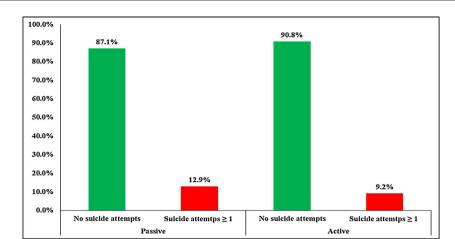
		Overall			Boys				Girls			
Active School Travel		OR	95% CI		OR	95% CI			OR	95% C	I	
	Passive	Reference group			Reference group				Reference g	roup	ip	
	Suriname	0.42	0.33	0.54	0.39		Suriname	0.42	0.33	0.54	0.39	
	Thailand	0.79	0.63	0.98	0.96		Thailand	0.79	0.63	0.98	0.96	
	Timor-Leste	0.59	0.44	0.79	0.70		Timor-Leste	0.59	0.44	0.79	0.70	
	Tonga	0.99	0.81	1.21	1.12		Tonga	0.99	0.81	1.21	1.12	
	United Republic of Tanzania	0.97	0.74	1.26	0.92		United Republic of Tanzania	0.97	0.74	1.26	0.92	
	Vanuatu	2.00	1.55	2.58	2.76		Vanuatu	2.00	1.55	2.58	2.76	
	Argentina	Reference	Reference		Reference		Argentina	Reference	Reference		Reference	
	Bangladesh	0.51	0.36	0.73	0.58		Bangladesh	0.51	0.36	0.73	0.58	
	Belize	0.75	0.58	0.95	0.73		Belize	0.75	0.58	0.95	0.73	
	Benin	0.74	0.52	1.04	0.89		Benin	0.74	0.52	1.04	0.89	
	Bolivia	1.79	1.47	2.18	1.54		Bolivia	1.79	1.47	2.18	1.54	
	Cambodia	0.61	0.48	0.79	0.54		Cambodia	0.61	0.48	0.79	0.54	
	Dominican Republic	0.93	0.71	1.20	0.80		Dominican Republic	0.93	0.71	1.20	0.80	
	El Salvador	1.06	0.86	1.31	0.77		El Salvador	1.06	0.86	1.31	0.77	
	Fiji	0.62	0.48	0.78	0.72		Fiji	0.62	0.48	0.78	0.72	
	Ghana Junior High	1.91	1.33	2.73	1.95		Ghana Junior High	1.91	1.33	2.73	1.95	
	Guatemala	1.42	1.11	1.81	0.98		Guatemala	1.42	1.11	1.81	0.98	
	Honduras	1.59	1.27	1.99	1.16		Honduras	1.59	1.27	1.99	1.16	
	Indonesia	0.31	0.23	0.42	0.38		Indonesia	0.31	0.23	0.42	0.38	
	Kiribati	3.34	2.65	4.22	3.23		Kiribati	3.34	2.65	4.22	3.23	
	Lao People's Democratic Republic	0.42	0.33	0.53	0.41		Lao People's Democratic	0.42	0.33	0.53	0.41	
							Republic					
Sex												
	Male Female	0.83 Reference	0.77	0.91								
Food insecurity												
	Never	0.64	0.49	0.85	0.52	0.37	0.73		0.85	0.62	1.15	
	Raraly	0.73	0.54	0.98	0.58	0.40	0.85		0.94	0.68	1.30	
	Sometimes	0.85	0.65	1.11	0.68	0.49	0.94		1.13	0.83	1.52	
	Most of the time Always	0.95 Reference	0.68	1.33	0.73 Reference	0.47	1.13		1.32 Reference	0.92	1.91	

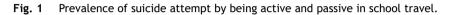
		Overall			Boys			Girls		
Active School Travel		OR	95% CI		OR	95% CI		OR	95% CI	
	Passive	Referer	nce group		Referer	ice group		Reference group		
Fruit eating										
	Did not eat fruit	1.00	0.82	1.23	0.95	0.69	1.31	0.93	0.76	1.14
	Less than one time	0.98	0.81	1.19	1.00	0.75	1.32	0.84	0.69	1.0
	per day									
	1 time per day	0.87	0.73	1.05	0.85	0.65	1.11	0.83	0.67	1.0
	2 times per day	0.79	0.67	0.93	0.69	0.53	0.91	0.71	0.55	0.9
	3 times per day	0.83	0.67	1.01	0.89	0.66	1.21	0.85	0.59	1.2
	4 times per day	0.83	0.61	1.13	0.73	0.48	1.11	0.94	0.72	1.2
	5 or more times per day	Referer	nce		Referer	ice		Referen	ice	
/egetable eating	uay									
	Did not eat vegetable	1.36	1.13	1.64	1.19	0.89	1.60	1.49	1.11	2.0
	Less than one time	1.05	0.89	1.25	0.96	0.74	1.24	1.12	0.88	1.4
	per day									
	1 time per day	0.96	0.83	1.10	0.92	0.72	1.17	0.98	0.79	1.2
	2 times per day	0.89	0.76	1.03	0.86	0.66	1.11	0.92	0.75	1.1
	3 times per day	0.88	0.74	1.05	0.78	0.58	1.04	1.00	0.80	1.2
	4 times per day	0.96	0.74	1.25	1.00	0.70	1.43	0.92	0.63	1.3
	5 or more times per	Referer	nce		Referer	ice		Referen	ice	
	day									
ast food eating										
5	0 days	0.67	0.53	0.83	0.72	0.51	1.01	0.64	0.47	0.8
	1 day	0.83	0.66	1.04	0.97	0.69	1.37	0.74	0.54	1.0
	2 days	0.99	0.78	1.25	1.09	0.75	1.58	0.92	0.68	1.2
	3 days	0.80	0.60	1.06	0.87	0.55	1.37	0.76	0.54	1.0
	4 days	1.03	0.77	1.38	1.21	0.78	1.87	0.92	0.64	1.3
	5 days	0.89	0.63	1.26	0.85	0.52	1.39	0.95	0.63	1.4
	6 days	1.35	0.86	2.11	1.65	0.81	3.34	1.18	0.68	2.0
	7 days	Referen			Referer			Referen		
nsomina										
	Never	0.16	0.13	0.20	0.17	0.12	0.24	0.15	0.11	0.2
	Rarely	0.26	0.21	0.31	0.26	0.19	0.36	0.26	0.20	0.3
	Sometimes	0.33	0.27	0.41	0.33	0.23	0.46	0.35	0.28	0.4
	Mos of the time	0.60	0.48	0.76	0.56	0.38	0.84	0.63	0.48	0.8
	Always	Referer		0.70	Referer		0.04	Referen		0.0

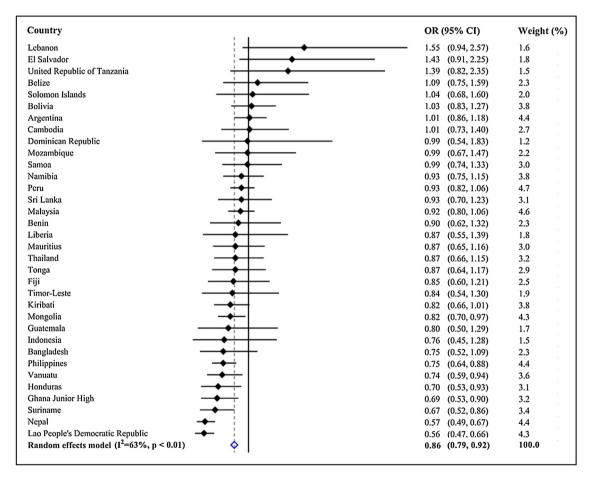
		Overall						Girls			
Active School Travel		OR	95% CI		OR	95% CI		OR	95% CI		
	Passive	Reference group Reference group						Reference group			
Number of close friends											
	0	Referen	nce		Reference			Reference			
	1	0.45	0.38	0.54	0.47	0.36	0.62	0.43	0.36	0.52	
	2	0.44	0.37	0.53	0.46	0.35	0.61	0.43	0.35	0.5	
	3 or more	0.24	0.20	0.28	0.22	0.17	0.27	0.26	0.22	0.3	
Alcohol use											
	0 days	0.25	0.19	0.33	0.27	0.18	0.40	0.21	0.13	0.3	
	1 or 2 days	0.53	0.40	0.70	0.57	0.40	0.81	0.45	0.28	0.7	
	3 to 5 days	0.97	0.72	1.31	0.98	0.66	1.46	0.85	0.52	1.3	
	6 to 9 days	0.78	0.56	1.08	0.72	0.48	1.10	0.80	0.46	1.3	
	10 to 19 days	0.95	0.68	1.32	1.02	0.48	1.58	0.77	0.47	1.2	
	20 to 29 days	1.10	0.63	1.92	1.07	0.48	2.39	1.08	0.55	2.1	
	all 30 days	Reference			Reference			Reference			
Sitting hours											
5	Less than 1 hour per	0.79	0.64	0.99	0.90	0.65	1.23	0.73	0.58	0.9	
	day .										
	1 to 2 hours per day	0.85	0.70	1.05	0.88	0.66	1.17	0.88	0.68	1.1	
	3 to 4 hours per day	0.95	0.77	1.17	1.11	0.80	1.55	0.86	0.66	1.1	
	5 to 6 hours per day	0.99	0.78	1.25	1.14	0.79	1.63	0.93	0.68	1.2	
	7 to 8 hours per day	0.93	0.68	1.27	0.83	0.54	1.29	1.05	0.71	1.5	
	more than 8 hours per	Referen	nce		Referer	nce		Referei			
	day										
Physical activity											
	0 days	Referen	nce		Referer	nce		Referen	nce		
	1 day	1.00	0.89	1.13	1.01	0.85	1.20	0.99	0.86	1.1	
	2 days	1.10	0.95	1.28	1.11	0.91	1.36	1.08	0.93	1.2	
	3 days	0.89	0.74	1.06	0.88	0.65	1.19	0.89	0.74	1.0	
	4 days	1.13	0.85	1.51	1.14	0.69	1.88	1.13	0.87	1.4	
	5 days	0.92	0.75	1.12	0.81	0.60	1.10	1.04	0.84	1.3	
	6 days	0.76	0.53	1.09	0.65	0.38	1.12	0.96	0.63	1.4	
	7 days	0.87	0.75	1.02	0.77	0.60	0.99	1.04	0.87	1.2	
Age		0.92	0.89	0.96	0.89	0.85	0.94	0.97	0.93	1.0	

*Notes.* <sup>a</sup> Denotes controlling for country, gender, age, food insecurity, presence of close friends, anxiety-induced insomnia, fruit and vegetable intake, fast food consumption, alcohol consumption, physical activity and sedentary behavior. <sup>b</sup> Denotes controlling for country, age, food insecurity, presence of close friends, anxiety-induced insomnia, fruit and vegetable intake, fast food consumption, alcohol consumption, physical activity and sedentary behavior. <sup>c</sup> Denotes reporting at least 5 days of active school travel per week. \*\* p < .05, \*\* p < .005, \*\*\* p < .001.

9







**Fig. 2** Country-wise associations between active school travel and suicide attempts estimated by multivariable logistic regression. Abbreviation: OR Odds ratio; CI Confidence interval. The pooled estimate was obtained by meta-analysis with random effects model.

spective of gender. Notably, the mechanism linking AST and suicide attempts, and the role of gender with respect to the mechanism should be clarified in future research. Addressing this interesting research gap would be beneficial to develop more effective prevention for suicide attempts.

The present study also found that there was large inconsistency in the association between AST and suicide attempts across the included countries ( $l^2 = 63\%$ , p < .01),

indicating the studied association may vary greatly, owing to differences in social, psychological, cultural, and environmental attributes in those samples. There are some hypotheses to explain the discrepant associations. The substantial differences may be related to what individuals see and experience during their travel to and from school. For instance, it has been shown that events that occur during travel are also significantly related with mood (Ramanathan,

Active school travel is associated with fewer suicide attempts among adolescents from low-and middle-income countries 11

O'Brien, Faulkner, & Stone, 2014). This implies that only having AST is insufficient to explain mood and any resultant mental disorders. Another putative reason for the observed difference may be that the correlates or determinants of suicide attempts in different populations are different and idiosyncratic. This would reduce the relative importance of AST in explaining suicide attempts. It is also possible that the substantial difference in the association across the countries may be related to respective mental health policies. Indeed, owing to multiple countries' socioeconomic conditions, available resources, healthcare leadership and political situations, their investments in mental health policies and programs may vary considerably. If some countries lacked mental health policies and services, adolescent in those countries are likely to have poorer mental health and well-being, which in turn, may inflate the prevalence of suicide attempts. Despite these hypotheses, more detailed explanations are required to explicate the between-country differences found in this study, with greater consideration given to specific countries with regards to suicide attempts and AST among adolescents.

AST among adolescents has long been beneficially associated with numerous physical and mental health outcomes (Gu & Chen, 2020; Lubans, Boreham, Kelly, & Foster, 2011; Schoeppe, Duncan, Badland, Oliver, & Curtis, 2013; Sun, Liu, & Tao, 2015), and our study provides further insights into the potential prevention of suicide attempts resultant from poorer mental health outcomes. In LMICs, there is an informative need for promotion and encouragement of AST because of its accessibility and availability. This may require the integration of multiple sectors (e.g., health care and urban design) to design and implement policy and action plans for AST. Additionally, future research should focus on the aforementioned mechanisms linking AST with suicide attempts. This may involve investigating the biological effects of AST on health, but also the context of AST (e.g., where and how). Finally, further research should be conducted to examine whether interventions that increase AST, are also effective in reducing suicidal behavior.

The use of nationally representative data from 34 countries, from different continents, and the large sample size are major strengths of this study. In addition, to the best of the authors' knowledge, this study is the first one to investigate the association between AST and suicide attempts in LMICs, which provides clinical relevance for public health and education sectors. Nonetheless, this study has several limitations that should be considered. First, there were no data available on the type of AST, and such data may have led to a better understanding of the association between AST and suicide attempts. Second, all variables were self-reported, and therefore, the subjective nature of the assessments make them susceptible to recall and reporting biases. Third, there was a difference in the timeframe between AST (past 7 days) and suicide attempts (past 12 months). That being said, it is unlikely that AST largely changes within a timeframe of 12 months. Fourth, this study included adolescents attending school, and therefore our findings may not be generalizable to those not attending school. Using a single question to collect data on AST is insufficient at some point, which may omit some significant and valuable information such as types of AST (e.g., walking or cycling or their combination), time duration for AST, what will have experienced (e.g., noise, traffic). Future welldesigned studies with better assessment tools are needed. Finally, since this was a cross-sectional study, no causal or temporal inferences can be made.

### Conclusions

This study presents previously unreported, multi-national, evidence of the association between AST and suicide attempts among adolescents from LMICs, indicating that AST may be associated with reduced suicide attempts. Future longitudinal research is required to elucidate the directionality of the variables in our study and outline potential mechanisms and explore culturally specific variations. The findings of our study can also help to inform suicidal behavior prevention but should be operationalized with caution when implementing AST for reduced suicide attempts in different LMIC countries.

## Funding

This work was supported by the National Natural Science Foundation of China (Grant No.31871115); the Health Education England and the National Institute for Health Research (NIHR) [grant numbers ICA-CL-2017-03-001]; the NIHR Biomedical Research Centre at South London and Maud-sley NHS Foundation Trust; the Medical Research Council and Guys and St Thomas Charity; and ASICS Europe BV.

## References

- Alfonso-Rosa, R. M., Garcia-Hermoso, A., Sanders, T., Parker, P., Oriol-Granado, X., Arnott, H., & Del Pozo Cruz, B. (2020). Lifestyle behaviors predict adolescents bullying victimization in low and middle-income countries. *Journal of Affective Disorders*, 273, 364–374. http://dx.doi. org/10.1016/j.jad.2020.04.065
- Andermo, S., Hallgren, M., Nguyen, T. T., Jonsson, S., Petersen, S., Friberg, M., Romqvist, A., Stubbs, B., & Elinder, L.
  S. (2020). School-related physical activity interventions and mental health among children: A systematic review and meta-analysis. Sports Medicine Open, 6, Article 25. http://dx.doi.org/10.1186/s40798-020-00254-x
- Aubert, S., Barnes, J. D., Abdeta, C., Abi Nader, P., Adeniyi, A. F., Aguilar-Farias, N., Andrade Tenesaca, D. S., Bhawra, J., Brazo-Sayavera, J., Cardon, G., Chang, C. K., Delisle Nystrom, C., Demetriou, Y., Draper, C. E., Edwards, L., Emeljanovas, A., Gaba, A., Galaviz, K. I., Gonzalez, S. A., ... & Tremblay, M. S. (2018). Global matrix 3.0 physical activity report card grades for children and youth: Results and analysis from 49 countries. *Journal of Physical Activity and Health*, *15*, S251–S273. http://dx.doi.org/10.1123/jpah.2018-0472
- Bell, S. L., Audrey, S., Gunnell, D., Cooper, A., & Campbell, R. (2019). The relationship between physical activity, mental wellbeing and symptoms of mental health disorder in adolescents: A cohort study. *International Journal of Behavioral Nutrition and Physical Activity*, *16*, Article 138 http://dx.doi. org/10.1186/s12966-019-0901-7
- Bostwick, J. M., Pabbati, C., Geske, J. R., & McKean, A. J. (2016). Suicide attempt as a risk factor for completed suicide: Even more lethal than we knew. *The American Journal of Psychiatry*, 173, 1094–1100. http://dx.doi. org/10.1176/appi.ajp.2016.15070854

- 12
- Dore, I., Sylvester, B., Sabiston, C., Sylvestre, M. P., O'Loughlin, J., Brunet, J., & Belanger, M. (2020). Mechanisms underpinning the association between physical activity and mental health in adolescence: A 6-year study. *International Journal* of Behavioral Nutrition and Physical Activity, 17, Article 9. http://dx.doi.org/10.1186/s12966-020-0911-5
- Edward, W., Margareta, F., Lars, O., Ayako, T., Bostwick, J. M., Pabbati, C., Geske, J. R., & McKean, A. J. (2017). Transport and child well-being: An integrative review. *Travel Behaviour and Society*, *9*, 32–49. http://dx.doi.org/10.1176/appi.ajp.2016. 15070854
- Felez-Nobrega, M., Haro, J. M., Vancampfort, D., & Koyanagi, A. (2020). Sex difference in the association between physical activity and suicide attempts among adolescents from 48 countries: A global perspective. *Journal of Affective Disorders*, 266, 311–318. http://dx.doi.org/10.1016/j.jad.2020.01.147
- Geng, Y., Gu, J., Zhu, X., Yang, M., Shi, D., Shang, J., & Zhao, F. (2020). Negative emotions and quality of life among adolescents: A moderated mediation model. *International Journal* of Clinical and Health Psychology, 20, 118–125. http://dx.doi. org/10.1016/j.ijchp.2020.02.001
- Gu, J., & Chen, S. T. (2020). Association between active travel to school and depressive symptoms among early adolescents. *Children (Basel)*, 7, Article 41. http://dx.doi. org/10.3390/children7050041
- Higgins, J. P., & Thompson, S. G. (2002). Quantifying heterogeneity in a meta-analysis. *Statistics in Medicine*, *21*, 1539–1558. http://dx.doi.org/10.1002/sim.1186
- Jacob, L., Stubbs, B., Firth, J., Smith, L., Haro, J. M., & Koyanagi, A. (2020). Fast food consumption and suicide attempts among adolescents aged 12-15 years from 32 countries. *Journal of Affective Disorders*, 266, 63–70. http://dx.doi. org/10.1016/j.jad.2020.01.130
- Jacob, L., Stubbs, B., & Koyanagi, A. (2020). Consumption of carbonated soft drinks and suicide attempts among 105,061 adolescents aged 12-15 years from 6 high-income, 22 middleincome, and 4 low-income countries. *Clinical Nutrition*, 39, 886–892. http://dx.doi.org/10.1016/j.clnu.2019.03.028
- Kim, D. S., & Kim, H. S. (2009). Body-image dissatisfaction as a predictor of suicidal ideation among Korean boys and girls in different stages of adolescence: A two-year longitudinal study. *Journal of Adolescent Health*, 45, 47–54. http://dx.doi.org/10.1016/j.jadohealth.2008.11.017
- Klonsky, E. D., May, A. M., & Saffer, B. Y. (2016). Suicide, suicide attempts, and suicidal ideation. *Annual Review* of Clinical Psychology, 12, 307–330. http://dx.doi.org/ 10.1146/annurev-clinpsy-021815-093204
- Koyanagi, A., Oh, H., Carvalho, A. F., Smith, L., Haro, J. M., Vancampfort, D., Stubbs, B., & DeVylder, J. E. (2019). Bullying victimization and suicide attempt among adolescents aged 12-15 years from 48 countries. *Journal of the American Academy of Child and Adolescent Psychiatry*, 58, 907–918. http://dx.doi.org/10.1016/j.jaac.2018.10.018
- Lawler, M., & Nixon, E. (2011). Body dissatisfaction among adolescent boys and girls: The effects of body mass, peer appearance culture and internalization of appearance ideals. *Journal of Youth and Adolescence*, 40, 59–71. http://dx. doi.org/10.1007/s10964-009-9500-2
- Lee, C. G., Cho, Y., & Yoo, S. (2013). The relations of suicidal ideation and attempts with physical activity among Korean adolescents. *Journal of Physical Activity and Health*, 10, 716–726. http://dx.doi.org/ 10.1123/jpah.10.5.716
- Lew, B., Osman, A., Huen, J. M. Y., Siau, C. S., Talib, M. A., Cunxian, J., Chan, C. M. H., & Leung, A. N. M. (2020). A comparison between American and Chinese college students on suicide- related behavior parameters. *International Journal*

of Clinical and Health Psychology, 20, 108–117. http://dx.doi. org/10.1016/j.ijchp.2020.03.005

- Lin, K., Stubbs, B., Zou, W., Zheng, W., Lu, W., Gao, Y., Chen, K., Wang, S., Liu, J., Huang, Y., Guan, L., Wong, M. N. K., Wang, R., Lam, B. Y., & Xu, G. (2020). Aerobic exercise impacts the anterior cingulate cortex in adolescents with subthreshold mood syndromes: A randomized controlled trial study. *Translational Psychiatry*, 10 http://dx.doi.org/10.1038/s41398-020-0840-8. Article 155
- Lubans, D. R., Boreham, C. A., Kelly, P., & Foster, C. E. (2011). The relationship between active travel to school and health-related fitness in children and adolescents: A systematic review. *International Journal of Behavioral Nutrition and Physical Activity*, 8, Article 5. http://dx.doi.org/10.1186/1479-5868-8-5
- Nunez-Gonzalez, S., Lara-Vinueza, A. G., Gault, C., & Delgado-Ron, J. A. (2018). Trends and spatial patterns of suicide among adolescent in ecuador, 1997-2016. *Clinical Practice and Epidemiology in Mental Health*, 14, 283–292. http://dx.doi. org/10.2174/1745017901814010283
- Pengpid, S., & Peltzer, K. (2019). Prevalence and correlates of past 12-month suicide attempt among in- school adolescents in Guatemala. *Psychology Research and Behavior Management*, 12, 523–529. http://dx.doi.org/10.2147/prbm.S212648
- Prochaska, J. J., Sallis, J. F., & Long, B. (2001). A physical activity screening measure for use with adolescents in primary care. *Archives of Pediatric and Adolescent Medicine*, *155*, 554–559. http://dx.doi.org/10.1001/archpedi.155.5.554
- Ramanathan, S., O'Brien, C., Faulkner, G., & Stone, M. (2014). Happiness in motion: Emotions, well-being, and active school travel. *Journal of School Health*, 84, 516–523. http://dx. doi.org/10.1111/josh.12172
- Sampasa-Kanyinga, H., Chaput, J. P., Hamilton, H. A., & Larouche, R. (2016). School bus travel is associated with bullying victimization among Canadian male, but not female, middle and high school students. *Child Abuse & Neglect*, 58, 141–148. http://dx.doi.org/10.1016/j.chiabu.2016.06.021
- Schoeppe, S., Duncan, M. J., Badland, H., Oliver, M., & Curtis, C. (2013). Associations of children's independent mobility and active travel with physical activity, sedentary behaviour and weight status: A systematic review. *Journal of Science and Medicine in Sport*, *16*, 312–319. http://dx.doi. org/10.1016/j.jsams.2012.11.001
- Sharma, B., Nam, E. W., Kim, H. Y., & Kim, J. K. (2015). Factors associated with suicidal ideation and suicide attempt among school-going urban adolescents in Peru. *International Journal* of Environmental Research and Public Health, 12, 14842–14856. http://dx.doi.org/10.3390/ijerph121114842
- Sibold, J., Edwards, E., Murray-Close, D., & Hudziak, J. J. (2015). Physical activity, sadness, and suicidality in bullied US adolescents. *Journal of the American Academy of Child and Adolescent Psychiatry*, 54, 808–815. http://dx.doi. org/10.1016/j.jaac.2015.06.019
- Smith, L., Jackson, S. E., Vancampfort, D., Jacob, L., Firth, J., Grabovac, I., ... & Koyanagi, A. (2020). Sexual behavior and suicide attempts among adolescents aged 12-15 years from 38 countries: A global perspective. *Psychiatry Research*, 287, Article 112564 http://dx.doi.org/10.1016/j.psychres.2019.112564
- Southerland, J. L., Zheng, S., Dula, M., Cao, Y., & Slawson, D. L. (2016). Relationship between physical activity and suicidal behaviors among 65,182 middle school students. *Journal* of Physical Activity and Health, 13, 809–815. http://dx. doi.org/10.1123/jpah.2015-0315
- Sun, Y., Liu, Y., & Tao, F. B. (2015). Associations between active commuting to school, body fat, and mental wellbeing: Population-based, cross-sectional study in China. Journal of Adolescent Health, 57, 679–685. http://dx.doi.org/ 10.1016/j.jadohealth.2015.09.002

# **ARTICLE IN PRESS**

#### Active school travel is associated with fewer suicide attempts among adolescents from low-and middle-income countries13

- Tao, F. B., Xu, M. L., Kim, S. D., Sun, Y., Su, P. Y., & Huang, K. (2007). Physical activity might not be the protective factor for health risk behaviours and psychopathological symptoms in adolescents. *Journal of Paediatrics and Child Health*, 43, 762–767. http://dx.doi.org/10.1111/j.1440-1754.2007.01217.x
- Tremblay, M. S., Barnes, J. D., Gonzalez, S. A., Katzmarzyk, P. T., Onywera, V. O., Reilly, J. J., & Tomkinson, G. R. (2016). Global matrix 2.0: Report card grades on the physical activity of children and youth comparing 38 countries. *Journal of Physical Activity and Health*, 13, S343–S366. http://dx.doi. org/10.1123/jpah.2016-0594
- Vancampfort, D., Hallgren, M., Firth, J., Rosenbaum, S., Schuch, F. B., Mugisha, J., Probst, M., Van Damme, T., Carvalho, A. F., & Stubbs, B. (2018). Physical activity and suicidal ideation: A systematic review and meta- analysis. *Journal of Affective Disorders*, 225, 438–448. http://dx.doi. org/10.1016/j.jad.2017.08.070
- Vancampfort, D., Stubbs, B., Firth, J., Van Damme, T., & Koyanagi, A. (2018). Sedentary behavior and depressive

symptoms among 67,077 adolescents aged 12-15 years from 30 low- and middle-income countries. *International Journal of Behavioral Nutrition and Physical Activity*, 15, Article 73. http://dx.doi.org/10.1186/s12966-018-0708-y

- Vancampfort, D., Stubbs, B., Mugisha, J., Firth, J., Van Damme, T., Smith, L., & Koyanagi, A. (2019). Leisure-time sedentary behavior and suicide attempt among 126,392 adolescents in 43 countries. *Journal of Affective Disorders*, 250, 346–353. http://dx.doi.org/10.1016/j.jad.2019.03.053
- von Brachel, R., Teismann, T., Feider, L., & Margraf, J. (2019). Suicide ideation as a predictor of treatment outcomes in cognitive- behavioral therapy for unipolar mood disorders. *International Journal of Clinical and Health Psychology*, *19*, 80–84. http://dx.doi.org/10.1016/j.ijchp.2018.09.002
- World Health Organization. https://apps.who.int/iris/bitstream/ handle/10665/326948/WHO-MSD-MER-19.3-eng.pdf, 2017
- World Health Organization. https://www.who.int/publications/i/ item/suicide-in-the-world, 2019