1	Factors affecting the prey preferences of jackals (Canidae)
2	
3	Matt W. Hayward <sup>1,2,3,4*</sup> , Laura Porter <sup>1</sup> , József Lanszki <sup>5</sup> , Jan F. Kamler <sup>6, 7</sup> , Jacalyn M. Beck
4	<sup>8</sup> , Graham I. H. Kerley <sup>3</sup> , David W. Macdonald <sup>6</sup> , Robert A. Montgomery <sup>7</sup> , Dan M. Parker <sup>9</sup> ,
5	Dawn M. Scott <sup>10</sup> , John O'Brien <sup>11</sup> , Richard W. Yarnell <sup>12</sup>
6	<sup>1</sup> School of Biological Science, Bangor University, Gwynedd, U.K. LL572UW
7	<sup>2</sup> School of Environment, Natural Resources and Geography, Bangor University, Gwynedd,
8	U.K. LL572UW
9	<sup>3</sup> Centre for African Conservation Ecology, Nelson Mandela Metropolitan University, Port
10	Elizabeth, South Africa
11	<sup>4</sup> Centre for Wildlife Management, University of Pretoria, Pretoria, South Africa
12	<sup>5</sup> Carnivore Ecology Research Group, University of Kaposvár, H-7401 Kaposvár, P.O. Box
13	16, Hungary
14	<sup>6</sup> Wildlife Conservation Research Unit, Recanati-Kaplan Centre, Department of Zoology,
15	University of Oxford, Tubney House, Tubney Oxon OX13 5QL U.K.
16	<sup>7</sup> Panthera, 8 West 40th Street, 18th Floor, New York, NY, USA
17	<sup>8</sup> Department of Fisheries and Wildlife, Michigan State University, East Lansing, MI, USA
18	<sup>9</sup> Wildlife and Reserve Management Research Group, Department of Zoology and
19	Entomology, Rhodes University, Grahamstown, South Africa
20	<sup>10</sup> Biology Division, Brighton University, Brighton, East Sussex, BN2 4GJ U.K
21	<sup>11</sup> Shamwari Game Reserve, Eastern Cape, South Africa

22	<sup>12</sup> School of Animal, Rural and Environmental Sciences, Nottingham Trent University,
23	Brackenhurst Campus, Southwell, NG25 0QF, U.K.
24	
25	* To whom correspondence should be addressed. <u>m.hayward@bangor.ac.uk</u>
26	
27	Running head: Jackal prey preferences
28	Word count: 9627 total
29	
30	Keywords: diet, Canis mesomelas, Canis aureus, mesocarnivore, predation, dietary selection,
31	scavenging
32	
33	

### 34 Abstract

Prey selection by carnivores can be affected by top-down and bottom-up factors. For 35 example, large carnivores may facilitate food resources for mesocarnivores by providing 36 carcasses to scavenge, however mesocarnivores may hunt large prey themselves, and their 37 diets might be affected by prey size and behaviour. We reviewed jackal diet studies and 38 determined how the presence of large carnivores and various bottom-up factors affected 39 jackal prey selection. We found 20 studies of black-backed jackals (Canis mesomelas) from 40 43 different times or places, and 13 studies of Eurasian golden jackals (Canis aureus) from 41 23 different times or places reporting on 3900 and 2440 dietary records (i.e. scats or stomach 42 contents), respectively. Black-backed jackals significantly preferred small (< 30 kg) ungulate 43

44 species that hide their young (duiker Sylvicapra grimmia, bushbuck Tragelaphus scriptus and springbok Antidorcas marsupialis), and avoided large (> 120 kg) hider species and follower 45 species of any body size. They had a preferred and accessible prey weight range of 14-26 kg, 46 47 and a predator to ideal prev mass ratio of 1:3.1. Eurasian golden jackal significantly prefer to prey on brown hare (Lepus europaeus; 4 kg), yielding a predator to preferred prey mass ratio 48 of 1:0.6, and a preferred and accessible prey weight range of 0 - 4 kg and 0 - 15 kg, 49 respectively. Prey preferences of jackals differed significantly in the presence of apex 50 predators, but it was not entirely due to carrion availability of larger prey species. Our results 51 52 show that jackal diets are affected by both top-down and bottom-up factors, because apex predators as well as prey size and birthing behaviour affected prey preferences of jackals. A 53 54 better understanding of the factors affecting jackal prey preferences, as presented here, could 55 lead to greater acceptance of mesocarnivores and reduced human-wildlife conflict.

56

## 57 Introduction

Adequate nutrition affects the fitness of an individual, and is crucial for its survival 58 59 and reproductive success. Therefore, natural selection should theoretically select for behaviours that augment efficient feeding (Krebs, 1978). Optimal foraging theory states that 60 animals forage in a way that maximizes their net rate of energy intake and subsequently their 61 62 fitness; resulting in an optimal diet (Pyke, 1984; Pyke et al., 1977). While the evolutionary adaptations of large carnivores to optimal foraging via preferential predation are well studied 63 (Clements et al., 2016; Hayward et al., 2016; Hayward et al., 2014; Krause and Godin, 1995), 64 65 the optimal foraging strategies of mesocarnivores are poorly known. These might be affected by top-down factors, such as the presence of larger carnivores, as well as bottom-up factors, 66 such as prey size, abundance, behaviour and habitat. 67

Larger carnivores can affect the prey selection of mesocarnivores through competition by: i) direct interference between individuals of the competing species or ii) exploitation of a shared food resource (Linnell and Strand, 2000). Yet, there are also commensal interactions between species where one benefits from the interaction while the other is not affected, such as the provisioning of carcasses for another species to scavenge from (Selva and Fortuna, 2007). Each of these top-down interactions may affect the prey preferences of mesocarnivores.

Jackals are typical mesocarnivores (5-15 kg) and generally are considered to be 75 76 opportunistic generalist predators (Giannatos et al., 2010; McKenzie, 1997; Nowak, 1999; Van de Ven et al., 2013), or temporarily food specialists (Fourie et al., 2015; Lanszki et al., 77 2006) that perform valuable ecosystem services (Ćirović et al., 2016). However extensive 78 79 research on predator prey preferences illustrates this generalisation is rarely the case, with bottom-up effects also influencing diet (Hayward et al., 2012; Hayward and Kerley, 2005). 80 Side-striped jackals Canis adustus are considered omnivorous scavengers, while black-81 backed C. mesomelas and the golden jackals are thought to be more predatory but still 82 omnivorous (scientific names of other species are in Table 1; Nowak, 1999). In Hwange, 83 84 Zimbabwe, for example, side-striped and black-backed jackals had high dietary overlap 85 (Loveridge and Macdonald, 2003). Jackal dietary flexibility enables them to respond to 86 seasonal or other fluctuations in prey availability (Kaunda and Skinner, 2003). Rodents are a 87 key component of the diets of jackals (Atkinson et al., 2002), but except for special cases (Klare et al., 2010; Lanszki et al., 2006), this reliable source of small packages of high energy 88 yielding prey may not be sufficient for jackals to have evolved to optimally forage upon them 89 90 as many prey may be required to satisfy the 168-240 g daily dietary requirements of jackals 91 (Mukherjee et al., 2004). The slightly larger Ethiopian wolf's (*Canis simensis*) specialization on rodent prey is thought to reflect the abundance and reliability of these rodents in its 92

93 Afroalpine habitat, but may also lead to the restricted distribution and population size of this
94 species (Sillero-Zubiri et al., 1995).

95 Foraging group size may affect the predation patterns of jackals as they live in pairs and family groups and have also been observed hunting and foraging in pairs or alone 96 (Lamprecht, 1978; Macdonald, 1979). Similarly, different habitats may affect predation 97 98 patterns due to different encounter rates. For example, small animals obtain more refuge in areas of dense vegetation, therefore encounter rates between them and jackals would be low 99 (Stokes et al., 2004). Competition between sympatric black-backed and golden jackals (now 100 101 considered African jackals; Koepfli et al., 2015) in Kenya was predicted to be low due to habitat and diet resource partitioning (Fuller et al., 1989). Similarly, in the Serengeti, black-102 backed jackals preferred areas of denser vegetation and around the perimeter of the plains 103 104 whilst golden jackals mostly occurred in the open plains (Wyman, 1967). Black-backed jackals in Hwange displaced side-striped jackals from optimal grassland habitats through 105 their higher levels of aggression, driving them into woodland and scrub (Loveridge and 106 107 Macdonald, 2002). Prey communities, encounter rates and hunting efficiencies likely differ between habitats. Thus, habitat type is expected to affect jackal diets, although the extent is 108 109 unknown.

Ungulate size and behaviour appears to have a large influence on jackal prey 110 selection. On game farms in South Africa, black-backed jackals had a strong selection for 111 hiders (Klare et al., 2010), ungulates in which the females give birth away from the herd and 112 hide neonates in vegetation for the first weeks of their lives (Estes, 1999). In contrast, jackals 113 avoided followers (Klare et al., 2010), whose neonates immediately follow the mother after 114 birth, and are sheltered within the herd (Estes, 1999). Similar results were found in eastern 115 Africa, where black-backed and golden jackals were considered to be major predators of 116 gazelles, which are small, hider species, especially during birthing periods (Lamprecht, 1978; 117

Moehlman, 1983; Wyman, 1967). Among hiders, smaller species were more susceptible to 118 jackal predation than larger species (Klare et al., 2010), indicating jackal predation is 119 influenced by ungulate body size. Other factors, such as prey weaponry and aggressive 120 121 nature, may also influence jackal prey selection due to the greater risk of injury, although this has never been studied in jackals, but is influential in other predators, like cheetahs Acinonyx 122 *jubatus* (Clements et al., 2016; Hayward et al., 2006b). In general, the patterns of jackal prey 123 124 preferences across their range are unknown, and additional factors, such as the presence of large carnivores, might alter the influence of ungulate behaviour on jackal prey preferences. 125

126 Livestock predation by both black-backed jackals and golden jackals induces conflict with humans, and patterns of such predation are uncertain (Lawson, 1989; McShane and 127 Grettenberger, 1984; Rowe-Rowe, 1975; Yom-Tov et al., 1995). If predation on livestock by 128 129 jackal occurs, it might be influenced by livestock type and behaviour. For example, the diet of black-backed jackals on small livestock farms in South Africa comprised 25-48% sheep 130 Ovis aries across seasons, although jackals did not consume goat Capra hircus or cattle Bos 131 *taurus* (Kamler et al., 2012). In contrast, golden jackals were found to predate on cattle calves 132 in Israel (Yom-Tov et al., 1995). However, wild prey, including small mammals and 133 134 ungulates, were consistently selected over sheep in South Africa, indicating that jackals do not preferentially prey upon livestock (Kamler et al., 2012). 135

This study aimed to determine the prey preferences of jackals. As jackals are below the 21.5 kg body mass threshold that dictates preferential predation on large body mass, vertebrate prey (Carbone et al., 1999; Macdonald et al., 2004a), we hypothesised that jackals will be small vertebrate specialists. We investigated the role that apex carnivores, a top-down factor, play in structuring jackal dietary preferences. We also investigated how various bottom-up factors, including prey size, prey behaviour, and habitat, as well as livestock type, affects jackal prey preferences. This provides the ability to predict the diet of jackals

143	(following Hayward et al., 2007) is important due to their potential for human-wildlife
144	conflict via predation on game animals and livestock and also due to their recent range
145	expansion (Rutkowski et al., 2015; Trouwborst et al., 2015).

146

147 N

## Materials and methods

We recognise that golden jackals have recently been split into a Eurasian *Canis aureus* and African *C. anthus* species (Koepfli et al., 2015; Rueness et al., 2011), however few studies are available for the African species. Similarly, there is insufficient dietary information on the side-striped jackal *C. adustus* coupled with prey availability to allow analysis (notwithstanding Atkinson et al., 2002; Loveridge and Macdonald, 2003). Hence, this study explores the prey preferences of black-backed and Eurasian golden jackals (golden jackals hereafter) only.

Simple dietary summaries reveal little about animal ecology. Species that occur more prominently in the diet could do so because they are the only species present or the most abundant in the area, or it may be a result of the carnivore selectively preying on that species (Hayward and Kerley, 2005). Hence, prey abundance data are crucial to interpret diet preferences. If a species is killed more frequently than expected based on its availability, it can be assumed that it is preferred, but if it is killed less than expected based on availability, that species is avoided.

We obtained data on jackal diet up until March 2015 by searching Google Scholar, Web of Science and grey literature, such as dissertations and reports, using keyword searches for *diet*\* OR *predation* OR *food* AND *jackal* OR *Canis*. Many studies had useful details on jackal diet yet were excluded from the analysis (Atkinson et al., 2002; Bothma, 1971; Giannatos et al., 2010; Loveridge and Macdonald, 2003; Macdonald et al., 2004b; Markov

167 and Lanszki, 2012; McShane and Grettenberger, 1984; Van de Ven et al., 2013) due to; i) insufficient or no information on prey actual or relative abundance/densities or ii) inability to 168 locate these data from other sources. Continuous observation is generally considered the 169 170 superior method of determining the diet of predators (Mills, 1992). This type of data is particularly challenging to obtain for smaller predators, such as jackals, which are inherently 171 evasive. Therefore, the studies featured herein relied on scat (n = 64) and stomach content 172 173 analyses (n = 2; Supplementary Materials). In some cases, this could bias against larger prev species (Mills, 1992), but as studies on both species and sites with/without apex predators 174 175 were dominated by scat analyses, we do not think this will affect our comparative results. Furthermore, the two stomach content studies were included because they may counter the 176 biases associated with scat analysis (Mills, 1992). 177

There are many indices that researchers have used to define selectivity, however, none 178 is without bias or increasing error with small sample sizes (Chesson, 1978). We used the 179 Jacobs index, which minimizes these biases and relates actual or relative prey abundance to 180 actual or relative diet (Jacobs, 1974), for this study. We used relative frequency of occurrence 181 of prey items in scats as the measure of diet because we were focusing on the numerical 182 183 preferences of jackals for prey species. We relied on the authors of the studies we used for 184 their estimates of prey abundance, but we acknowledge that the methods used varied and this 185 may be a source of error. Jacobs' index varies between +1 and -1, where +1 shows maximum 186 preference and -1 shows maximum avoidance (Jacobs, 1974). The mean Jacobs index (D) for each prey species was calculated and these values were tested for significant avoidance or 187 preference using *t*-tests against the mean of 0, where data were normally distributed, or a sign 188 189 test if not. This type of analysis is not biased by results from one particular area because, for a 190 species to be significantly preferred or avoided, several studies must have produced similar results (Lyngdoh et al., 2014). We determined whether sample size affected our prey 191

preference estimates using regression models of Jacobs' index against sample size for all
species with >4 studies where predation for a species was recorded.

Jackals are generally thought to eat small to medium-sized prey (Gittleman, 1985; 194 Nowak, 1999) and particularly newborn ungulates (Klare et al., 2010), so we used <sup>3</sup>/<sub>4</sub> of mean 195 adult female body mass to account for juveniles and sub-adults killed following previous 196 197 studies (Jooste et al., 2013; Table 1). Social organisation of prey species, their habitat use and their threat to predators can also affect a predator's ability to capture the prey and prey's 198 ability to detect predators (Hayward and Kerley, 2005). We used a categorical variable of 199 200 social organisation with 1 relating to solitary individuals, 2 relating to pairs, 3 to small family groups, 4 to small herds (10-50) and 5 to large herds (>50; Table 1). A categorical habitat 201 variable was also used with 1 referring to open grasslands, 2 to savannah or open woodland 202 203 and 3 to densely vegetated areas. Some species may occur in multiple habitats, in which case an average was used (Table 1). We estimated the likely threat of each prey species based on 204 their possession of weaponry, aggressive nature and body size (where 0 = n0 likelihood of 205 injury; 1 = potential for injury; 2 = potential for death; Table 1). Birthing strategies of 206 ungulates can be classified into three types: 1) neonate hiders; 2) neonates followers; and 3) 207 208 unknown (Estes, 1999). Because birthing strategy of ungulates was shown to affect prey 209 preferences by black-backed jackals (Klare et al., 2010), this variable was included in the 210 model for ungulates. Body mass, herd size, habitat use, potential threat and birthing strategy 211 data were taken from Nowak (1999). Some prey species of golden jackal were grouped into categories because the species of cervids, birds or rodents consumed was not always stated. 212 We tested whether these covariates influence jackal prey preferences using generalised linear 213 214 models with Gaussian distributions and identity link functions on non-correlated variables. 215 We evaluated all possible combinations of models derived from the covariates. Model selection occurred using Akaike's information criterion (AIC) within a maximum likelihood 216

framework (Akaike, 1973, 1974). We used the sum of Akaike's weights ( $w_i$ ) to determine the relative strength of each covariate with strongly supported models having  $\Delta$ AIC of < 2 (Burnham and Anderson, 1998). We also presented model averaged parameter estimates using the full suite of models. Strongly supported relationships among individual variables were plotted using linear or loess best fit models.

222 At some sites, jackals occur sympatrically with larger carnivores, which may affect their diet via competition, intraguild predation risk or facilitation through jackals scavenging 223 224 the carcasses of larger carnivore kills. It is difficult to distinguish kills from scavenging and, 225 as were relied on studies using scat and stomach contents, whether they were scavenged or 226 killed is unknown. To overcome this constraint, independent *t*-tests or Mann-Whitney U-tests were carried out on the Jacobs' index values of each prey species that occurred in sites with 227 228 and without apex predators to determine whether apex carnivore presence had a significant affect. The presence of one or more of lion Panthera leo, leopard P. pardus, cheetah, African 229 wild dog Lycaon pictus, spotted hyaena Crocuta crocuta and/or gray wolf Canis lupus was 230 considered as the occurrence of an apex predator, notwithstanding the fact that sometimes 231 jackals dominate interactions with some members of this guild. We used our knowledge of 232 233 the study sites or the dietary publications themselves to define the presence or absence of 234 apex predators at a site. We calculated the Shannon-Weiner diversity index (H) to compare 235 the prey available at sites with and without apex predators for each jackal species. We also 236 conducted an ANOVA to test whether Jacobs' index values for each species were affected by birthing strategy and the presence/absence of apex predators. 237

We identified the *accessible* prey weight range following the break point analysis using segmented models following Clements et al. (2014). The accessible prey weight range range refers to the size of prey potentially killed by a predator and is most likely to encompass the preferred weight range of earlier prey preference studies (Clements et al.,

2014), which we estimated from loess smoothed plots of mean species Jacobs' index scores
against body mass (Hayward et al., 2014). We calculated the *ideal* prey mass as the mean
body mass of those species that were significantly preferred. We estimated the body mass of
jackals as 7 kg, which was the lower range of adult female body mass (Nowak, 1999) and
used this to determine the predator to prey mass ratio by dividing the ideal prey mass of prey
by 7.

- All analyses were conducted in R (Barton, 2013; R Core Development Team, 2008).
  Mean (± 1 S.E.) values are presented throughout.
- 250

#### 251 **Results**

We found 20 studies of black-backed jackals from 43 different times or places over a 252 total period of 56 years, and 13 studies of golden jackals from 23 different times or places 253 over 47 years (Supplementary Materials). These reported on 3900 black-backed jackal scats 254 and 2440 golden jackal scats or stomach contents (Supplementary Materials). There was 255 256 spatial bias in the location of the studies we could use, with no records of black-backed jackal 257 diet studies from the East African sub-population, and no records of golden jackal diets from west Asia and the Middle East (Fig. 1). We were unable to find any dietary studies of side-258 striped or African golden jackals that included prey abundance data. 259

# 260 Out of 23 prey species with >4 records, there was no effect of sample size on the prey 261 preference estimates of black-backed jackals for 20 (Supplementary Material Fig. 1).

262 Bushbuck ( $r^2 = 0.16$ , n = 27, p = 0.001) and steenbok ( $r^2 = 0.11$ , n = 19, p = 0.0497)

- 263 exhibited negative relationships largely driven by no records of their predation at higher
- sample sizes, while common duiker prey preference increased with larger sample size ( $r^2 =$
- 265 0.09, n = 20, p = 0.046). There was no effect of sample size on golden jackal prey preference

266	estimates (Supplementary Material Fig. 2). The infrequency of these relationships, the low
267	predictive power of these relationships, and the counterintuitive bias towards no records of
268	predation events at larger sample size give us confidence that our results are not unduly
269	biased by small sample size.

The most abundant prey at black-backed jackal study sites were rodents (relative 270 271 abundance within the prey community =  $0.91 \pm 0.06$  or 91% of the available prey community), impala (0.29  $\pm$  0.06) and hares (0.24  $\pm$  0.24); while small mammals (0.74  $\pm$ 272 273 (0.10), chital  $(0.33 \pm 0.09)$  and cattle  $(0.18 \pm 0.06)$  had the highest relative abundance at 274 golden jackal study sites (Table 1). Black-backed jackals most frequently consumed birds  $(45.4 \pm 11.8\% \text{ of diet})$ , sheep  $(42.7 \pm 4.5\%)$  and impala  $(26.3 \pm 0.6\%)$  where they were killed, 275 while golden jackals primarily consumed small mammals (76.1  $\pm$  6.7%), chital (33.4  $\pm$  8.7%) 276 277 and rodents (19.9  $\pm$  13.3%; Table 1). Black-backed jackals consumed springhare, hares, birds, rodents, sheep, marine mammals and oribi; and golden jackals consumed sambar, roe 278 and red deer, hares, nilgai, chital and rodents wherever they were sympatric (Table 1). The 279 280 most frequently consumed items for black-backed jackals were kudu (consumed at 22 sites), bushbuck (18) and warthog (16), while golden jackals mainly consumed small mammals 281 282 (11), wild boar (11) and pheasant (10; Table 1).

283

### 284 Jackal prey preferences

Black-backed jackals significantly prefer to consume birds, common duiker, bushbuck and springbok, and significantly avoid hares, blesbok, kudu, springhares, warthog, buffalo, small mammals, aardwolf, red hartebeest, eland, plains zebra, and wildebeest, and central tendency theory suggests that with a larger sample size they will significantly avoid giraffe, common reedbuck, ostrich, elephant, cattle, tsessebe, goats, sable, nyala, klipspringer

and baboon (Table 1; Fig. 2). The mean mass of significantly preferred prey for black-backed jackal is  $21.7 \pm 3.5$  kg (3/4 adult female body mass), yielding a predator to preferred prey mass ratio of 1:3.1.

European golden jackal significantly prefer to consume brown hare and significantly avoid cervids in general, and red deer specifically, langur monkeys, pheasant and small mammals (Table 1; Fig. 2). When small mammals and rodents are combined, they are consumed according to their availability ( $D = -0.19 \pm 0.12$ ;  $t_{15} = 1.52$ , p = 0.149). The mean mass of golden jackal preferred prey (3/4 adult female brown hare body mass) is 4 kg, yielding a predator to preferred prey mass ratio of 1:0.6. There is no evidence for a preference for any livestock type by either jackal species (Table 1).

300 Black-backed jackals lived at sites with significantly more prey species present than 301 did golden jackals (9.7  $\pm$  0.8 cf 5.3  $\pm$  0.3;  $t_{22}$  = 8.31, p < 0.001), but were more specific in preferentially consuming a significantly lower proportion of those available prey species (24 302  $\pm 4\%$  cf 35  $\pm 4\%$ ;  $t_{22} = 3.01$ . p = 0.013). There was no difference in the number of species 303 304 consumed or the number preferred between the jackal species (black-backed jackal species consumed =  $4.6 \pm 0.3$ , species preferred =  $2.2 \pm 0.2$ ; golden jackal species consumed =  $4.9 \pm$ 305 306 0.3, preferred =  $1.9 \pm 0.2$ ; Fig. 3). Nonetheless there were highly significant relationships between the number of prey at a site and the number of species consumed and preferred (Fig. 307 308 3).

309

310

## Factors affecting jackal prey preferences

The generalised linear model of prey preferences by black-backed jackals revealed three models with strong support, and these consisted of prey body mass (twice) and threat (once) as the explanatory variables (Table 2; Fig. 4). These two variables were more than

twice as influential in driving black-backed jackal prey preferences as herd size, prey
abundance, habitat or prey birthing strategy (Table 2). The segmented model supported this
and showed that black-backed jackals have a preferred and accessible prey weight range of
14 to 26 kg (Table 3; Fig. 5).

Black-backed jackals exhibited different diet preferences in the presence/absence of 318 319 apex predators. Where apex predators were present, black-backed jackals had significantly greater preference for buffalo ( $t_{10} = -2.27$ , p = 0.047) and impala ( $W_7 = 14$ , p = 0.045), and 320 significantly less for bushbuck ( $t_{24} = 2.72$ , p = 0.012; Fig. 6). This difference was not driven 321 322 by differences in the relative abundance of prey species at sites with and without apex predators for any species except for impala ( $W_7 = 10$ , p = 0.015), which were significantly 323 less common at sites with apex predators (14% of the available prey community) than 324 325 without (50%). Despite this difference in dietary richness when apex predators are present, there is a greater dietary diversity at sites with apex predators (H' = 0.70) than without (H' =326 0.42). Overall, there was a significant difference in Jacobs' index between birthing strategies 327 with hiders preferred more than follower species, but there was no significant difference in 328 Jacobs' index between the presence or absence of apex predators (Fig. 6). Black-backed 329 330 jackals consume prey of similar size at sites with  $(32.3 \pm 4.9 \text{ kg})$  and without apex predators  $(24.8 \pm 7.7 \text{ kg}; t_{352} = 0.800, p = 0.423).$ 331

The generalised linear model of diet preferences drivers of golden jackals revealed strong support for two models with body mass as the key explanatory variable (Table 2). Body mass was three-times as important in explaining golden jackal diet preferences as any other variable ( $\Sigma w_i = 0.54$ ; Table 2). Jacobs' index values were highest at body masses below 4 to 5 kg (Fig. 4). This was confirmed by the segmented models showing strong support for three, four and five break points (Table 3) indicating a preferred prey weight range of 0-5kg, and an accessible prey weight range of 0-15 kg (Fig. 5).

For golden jackals, wild boar were preferred at sites without apex predators and were significantly less preferred where apex predators were present (apex predators present Jacobs' index D = -0.25; absent D = 0.29;  $t_{8.5} = 2.310$ , p = 0.048). Similarly, pheasants were significantly more avoided in the presence of apex predators (apex present D = -0.46, apex absent D = -0.27;  $t_{1.4} = 0.001$ , p = 0.631). There was no difference in the relative abundance of these species at sites with and without apex predators (p > 0.05).

345

#### 346 **Discussion**

Jackals are generally considered to be opportunistic, generalist predators – taking 347 whatever prey is available - however our results show this is not the case as both focal 348 349 species exhibit distinct preferences for specific species and particular body mass ranges. For black-backed jackals, this preference is not for small vertebrates (as predicted by their body 350 mass being lower than the 21.5 kg limit for obligate large vertebrate predation; Carbone et al., 351 1999), but rather for smaller ungulates (< 30 kg) including springbok, common duiker and 352 bushbuck, all of which are hider species. This adds weight to single site studies in South 353 354 Africa that found black-backed jackals preferred species with such birthing behaviour (Klare et al., 2010). However, golden jackals follow predictions more closely with respect to their 355 preference for hares. This optimal foraging on particular species is reinforced by the 356 restriction and similarity in the number of prey species preferred by each jackal species -357 despite differences in the number available, both species target a limited number of them 358 (Fig. 3). These preferences of jackals are driven mostly by prey body mass (Table 2), a 359 360 bottom-up factor. The accessible and preferred prey weight range we determined was substantially larger than that reported from individual study sites (e.g., the Serengeti; Sinclair 361 et al., 2003), however is likely to be reinforced if other studies were useable (e.g., Van de 362

Ven et al., 2013). The selection for ungulates may well be driven by predation on newborn
young or sick individuals rather than healthy adults (McKenzie, 1997), although we did not
find any evidence for this affecting prey preferences and observations of jackals hunting adult
ungulates are not uncommon (Kamler et al., 2010; Macdonald, 1979).

The broader range of species killed by larger carnivores compared to smaller 367 368 carnivores like jackal (Radloff and du Toit, 2004; Sinclair et al., 2003), is clear evidence that jackals compete with apex predators to exploit a shared resource. Furthermore, there are 369 numerous records of jackals dying through intraguild predation (Palomares and Caro, 1999). 370 371 It is therefore not surprising that the presence of apex predators has an impact on the prey preferences of jackals (Fig. 6, Fig. 7). Most researchers espouse the facilitation function of 372 apex predators via provisioning of carcasses to jackals (Van de Ven et al., 2013), however 373 374 our results illustrate that the situation is more complex. Black-backed jackals prefer buffalo and impala more where apex predators are present, and bushbuck, where they are absent (Fig. 375 6), however this does not appear to be driven by prey body mass as it is not solely large 376 377 species that are more preferred when jackals are in sympatry with apex predators (Fig. 7). Similarly, wild boar and pheasant are more preferred by golden jackal in the absence of apex 378 379 predators. This casts doubts on claims that jackals only scavenge larger species (Costa, 1995), 380 as some larger species are consumed only at sites without apex predators present, although 381 we cannot rule out these larger species being sourced from anthropogenic routes (Lanszki et 382 al., 2015). Our results are consistent with previous research, which showed that in the absence of apex carnivores, jackals preyed mostly on small hider ungulates, both newborn 383 384 and adults (Klare et al. 2010). Surprisingly, however, there does not appear to be a 385 generalised provisioning function provided by apex predators related to prey body mass (or 386 carcass mass; Fig. 7), as it is not solely larger prey species that are increasingly preferred in the presence of apex predators (that would indicate this was driven simply by the increased 387

388 scavenging opportunities and that would be the mechanism). This provisioning service seems driven by the individual characteristics of each prey species and probably their vulnerability 389 to each predator, such that scavenging may occur, but also individual species become 390 391 increasingly targeted by jackals when they are no longer exploited by apex predators (as 392 shown in Petrunenko et al., 2015). This may relate to a reduction in competition for carcasses arising from naturally occurring mortalities, increased hunting effort undertaken by jackals as 393 394 solitary jackals can take down prey as larger as adult impala (Kamler et al., 2010), shifts in habitat use and behaviour (Tambling et al., 2015) by prey in the presence of apex predators, 395 396 larger group sizes in the absence of apex predators (a potential driver of their flexible social systems; Macdonald, 1979), a reduction in offtake by apex predators of sick and injured 397 individuals, ungulate social behaviour (solitary vs. herder), or the maternal behaviour of prey 398 399 species with jackals killing juveniles that lose the protection of mothers killed by apex 400 predators. Thus, while apex predators might fulfil a facilitation role by providing carcasses of large species for jackals to scavenge upon (commensalism), as indicated by the increased use 401 402 of buffalo when apex predators are present, they may also facilitate jackal predation by removing the protection of adult individuals and thereby leave young vulnerable. The 403 404 protection of adults does not necessarily have to be via direct aggression towards predators (which is rare), but rather through the increased vigilance they afford (Fitzgibbon, 1993). 405 406 Alternatively, the presence of apex predators might induce behavioural changes to 407 mesopredators that causes them to hunt different species (Moehrenschlager et al., 2007). Although small mammals comprise the majority of jackal diet, their high relative 408 409 abundance and low body mass means they are not preferentially preyed upon (Table 1). This 410 is not an artefact of small sample size as over 20 studies reported on small mammals in the 411 diet of jackals and included information on their relative abundance (Table 1). A key property

412 of optimal foraging theory is that prey abundance does not solely control predator

consumption of that species, so a predator will not specialize on a less preferred prey
regardless of its availability (Pyke et al., 1977). Jackals appear to have evolved to optimally
prey upon lagomorphs and small ungulates – indeed it is most likely that it is the young of
these ungulates that are consumed rather than adults. Given this, the preferred prey weight
range is probably inflated, particularly for black-backed jackals.

418 Although jackals are regularly persecuted for actual or perceived livestock depredation (Gusset et al., 2009; McShane and Grettenberger, 1984; Rowe-Rowe, 1976), we 419 found no evidence that they preferentially preved upon livestock. All livestock were killed as 420 frequently as expected based on their relative abundance in the prey community (Table 1), 421 suggesting that jackal-pastoralist conflict reduction strategies would be most effective if they 422 423 concentrated on management strategies for increasing wild prey abundance, protecting livestock rather than persecuting jackals and/or adequately disposing of carcasses. Human 424 425 persecution could influence the prey preferences of predators by means of increasing the risk-426 taking behaviour during predation when animals move into novel environments following a perturbation (Tuyttens et al., 2000) or by the need to satisfy increased energetic requirements 427 associated with compensatory life history responses (Minnie et al., 2016). 428

The differences in the degree of study among the different jackal species are 429 surprising. While black-backed and Eurasian golden jackals are relatively well studied, we 430 431 found limited data on side-striped and, less surprisingly, on the newly described African 432 golden jackal. That is not to say dietary studies on these species do not exist, because they do (Atkinson et al., 2002), but rather there were insufficient studies that linked diet to prey 433 434 abundance to allow the analysis of prey preference. More research is needed on these species and scientists and funding agencies need to recognise that replicated studies are fundamental 435 436 to our ability to draw broad inferences about the natural world.

437 The resilience of jackal prey preference estimates to the inclusion of small sample sizes is reassuring. We previously tested for differences between prey preference estimates 438 for leopards, and found no effect (Hayward et al., 2006a), and this robustness is reinforced by 439 440 32 of 35 showing no effect of sample size (Supplementary materials Fig. 1 & 2). Two of the three species that did show an effect of sample size showed that larger sample size was more 441 avoided, which was driven by no records of kills of those species, which seems less likely 442 443 with larger sample sizes. All species where preference estimates were effected by sample size had sample sizes larger than 38. This has implications for single site and seasonal dietary 444 445 studies more generally in that even relatively large sample sizes can be biased, however our use of several sites to estimate mean prey preference minimises the impact of a few studies 446 447 with small sample sizes.

448 The determination of prey preferences of jackals identifies the key prey resources they have evolved to optimally forage upon, illustrates the ecological flexibility jackals exhibit in 449 the absence of apex predators, and shows the diversity of facilitation services these larger 450 species offer. Thus, we provide a more nuanced understanding of the interactions between 451 apex and mesocarnivores and illustrate the behavioural flexibility of jackals where they can 452 453 switch between wolf-like (ungulate) and fox-like (small mammal) predation patterns. The 454 preference values for the prey of each jackal species can be used in many ways, including 455 dietary or home range prediction (Hayward et al., 2009; Hayward et al., 2007). Finally, we 456 show that both top-down and bottom-up forces affect jackal prey preferences. Undoubtedly, 457 the effects of top-down and bottom-up forces on jackal prey preferences vary with intensity across sites, and probably are dependent on jackal density, large carnivore density and 458 459 diversity, prey density and diversity, levels of human persecution, and habitat. Black-backed 460 and golden jackals appear to have evolved to exploit different resources through their distinct feeding habitats. Future research should investigate how these specific factors influence 461

462	jackal prey preferences under various conditions, thereby leading to a more comprehensive
463	understanding of how top-down and bottom-up forces shape jackal prey preferences.
464	
465	Acknowledgements
466	We thank the IUCN Red List for access to their spatial data for jackals. This study
467	was improved by two anonymous referees and the editing of Francesco Ferretti.
468	
469	References
470	Akaike, H., 1973. Information theory and an extension of the maximum likelihood principle.,
471	in: Petrov, N., Csadki, F. (Eds.), Proceedings of the Second International Symposium on
472	Information Theory. Akademiai Kiado, Budapest, pp. 267-281.
473	Akaike, H., 1974. A new look at the statistical model identification. IEEE Transactions on
474	Automatic Control AC 19, 716-723.
475	Atkinson, R.P.D., Macdonald, D.W., Kamizola, R., 2002. Dietary opportunism in side-striped
476	jackals Canis adustus Sundevall. J. Zool. 257, 129-139.
477	Barton, K., 2013. Package 'MuMIn', R Statistics.
478	Bothma, J.d.P., 1971. Food of Canis mesomelas in South Africa. Zoologica Africana 6, 195-
479	203.
480	Burnham, K.P., Anderson, D.R., 1998. Model Selection and Multimodel Inference: A
481	Practical Information-Theoretic Approach. Springer, New York.
482	Carbone, C., Mace, G.M., Roberts, S.C., Macdonald, D.W., 1999. Energetic constraints on
483	the diet of terrestrial carnivores. Nature 402, 286-288.
484	Chesson, J., 1978. Measuring preference in selective predation. Ecol. 59, 211-215.
485	Ćirović, D., Penezić, A., Krofel, M., 2016. Jackals as cleaners: Ecosystem services provided
486	by a mesocarnivore in human-dominated landscapes. Biol. Conserv. 199, 51-55.
487	Clements, H., Tambling, C.J., Kerley, G.I.H., 2016. Prey morphology and predator sociality
488	drive predator prey preferences. J. Mammal. 97, 919-927.

- 489 Clements, H.S., Tambling, C.J., Hayward, M.W., Kerley, G.I.H., 2014. An objective
- 490 approach to determining the weight ranges of prey preferred by and accessible to the five
- 491 large African carnivores. PLoS ONE 9, e101054.
- 492 Costa, G., 1995. Exploitation of Food Resources, in: Costa, G. (Ed.), Behavioural
- 493 Adaptations of Desert Animals. Springer, Heidelberg, Germany, pp. 101-119.
- 494 Estes, R.D., 1999. The Safari Companion: A Guide to Watching African Mammals. Russel
- 495 Friedman Books, Halfway House, South Africa.
- 496 Fitzgibbon, C.D., 1993. Antipredator strategies of female Thomson's gazelles with hidden
- 497 fawns. J. Mammal. 74, 758-762.
- 498 Fourie, R.M., Tambling, C.J., Gaylard, A., Kerley, G.I., 2015. Short-term foraging responses
- 499 of a generalist predator to management-driven resource pulses. African Journal of Ecology
- 500 53, 521-530.
- 501 Fuller, T.K., Biknevicius, A.R., Kat, P.W., van Valkenburgh, B., Wayne, R.K., 1989. The
- 502 ecology of three sympatric jackal species in the Rift Valley of Kenya. African Journal of
- 503 Ecology 27, 313-323.
- 504 Giannatos, G., Karypidou, A., Legakis, A., Polymeni, R., 2010. Golden jackal (*Canis aureus*
- L.) diet in Southern Greece. Mammalian Biology-Zeitschrift für Säugetierkunde 75, 227-232.
- 506 Gittleman, J.L., 1985. Carnivore body size: ecological and taxonomic correlates. Oecologia
- 507
   67, 540-554.
- 508 Gusset, M., Swarner, M., Mponwane, L., Keletile, K., McNutt, J., 2009. Human-wildlife
- 509 conflict in northern Botswana: livestock predation by Endangered African wild dog Lycaon
- 510 pictus and other carnivores. Oryx 43, 67-72.
- 511 Hayward, M.W., Hayward, G.J., Druce, D., Kerley, G.I.H., 2009. Do fences constrain
- 512 predator movements on an evolutionary scale? Home range, food intake and movement
- 513 patterns of large predators reintroduced to Addo Elephant National Park, South Africa.
- 514 Biodiv. Conserv. 18, 887-899.
- 515 Hayward, M.W., Henschel, P., O'Brien, J., Hofmeyr, M., Balme, G., Kerley, G.I.H., 2006a.
- 516 Prey preferences of the leopard (*Panthera pardus*). J. Zool. 270, 298-313.
- 517 Hayward, M.W., Hofmeyr, M., O'Brien, J., Kerley, G.I.H., 2006b. Prey preferences of the
- 518 cheetah Acinonyx jubatus: morphological limitations or the need to capture rapidly
- consumable prey before kleptoparasites arrive? J. Zool. 270, 615-627.
- 520 Hayward, M.W., Hofmeyr, M., O'Brien, J., Kerley, G.I.H., 2007. Testing predictions of the
- 521 prey of the lion (*Panthera leo*) derived from modelled prey preferences. J. Wildl. Manage.
- 522 71, 1567-1575.

- 523 Hayward, M.W., Jedrzejewski, W., Jedrzejewska, B., 2012. Prey preferences of the tiger
- 524 *Panthera tigris.* J. Zool. 286, 221-231.
- 525 Hayward, M.W., Kamler, J.F., Montgomery, R.A., Newlove, A., Rostro-García, S., Sales,
- 526 L.P., Van Valkenburgh, B., 2016. Prey preferences of the jaguar *Panthera onca* reflect the
- 527 post-Pleistocene demise of large prey. Front. Ecol. Evol. 3, e148
- 528 <u>http://dx.doi.org/110.3389/fevo.2015.00148</u>.
- 529 Hayward, M.W., Kerley, G.I.H., 2005. Prey preferences of the lion (*Panthera leo*). J. Zool.
- 530 267, 309-322.
- Hayward, M.W., Lyngdoh, S., Habib, B., 2014. Diet and prey preferences of dholes (Cuon
- *alpinus*): dietary competition within Asia's apex predator guild. J. Zool. 294, 255-266.
- Jhala, Y.V., Moehlman, P.D., 2008. Canis aureus http://www.iucnredlist.org/details/3744/0,
- 534 The IUCN Red List of Threatened Species 2008. IUCN, Gland, Switzerland.
- Jooste, E., Hayward, M., Pitman, R., Swanepoel, L., 2013. Effect of prey mass and selection
- on predator carrying capacity estimates. Eur J Wildl Res 59, 487-494.
- 537 Kamler, J.F., Foght, J.L., Collins, K., 2010. Single black-backed jackal (*Canis mesomelas*)
- kills adult impala (*Aepyceros melampus*). African Journal of Ecology 48, 847-848.
- 539 Kamler, J.F., Klare, U., Macdonald, D.W., 2012. Seasonal diet and prey selection of black-
- backed jackals on a small-livestock farm in South Africa. African Journal of Ecology 50,299-307.
- 542 Kaunda, S., Skinner, J., 2003. Black-backed jackal diet at Mokolodi Nature Reserve,
- 543 Botswana. African Journal of Ecology 41, 39-46.
- 544 Klare, U., Kamler, J.F., Stenkewitz, U., Macdonald, D.W., 2010. Diet, prey selection and
- predation impact of black-backed jackals in South Africa. J. Wildl. Manage. 74, 1030-1042.
- 546 Koepfli, K.-P., Pollinger, J., Godinho, R., Robinson, J., Lea, A., Hendricks, S., Schweizer,
- 547 Rena M., Thalmann, O., Silva, P., Fan, Z., Yurchenko, Andrey A., Dobrynin, P., Makunin,
- 548 A., Cahill, James A., Shapiro, B., Álvares, F., Brito, José C., Geffen, E., Leonard,
- 549 Jennifer A., Helgen, Kristofer M., Johnson, Warren E., O'Brien, Stephen J.,
- 550 Van Valkenburgh, B., Wayne, Robert K., 2015. Genome-wide evidence reveals that African
- and Eurasian golden jackals are distinct species. Current Biology 25, 2158-2165.
- 552 Krause, J., Godin, J.-G.J., 1995. Predator preferences for attacking particular prey group
- sizes: consequences for predator hunting success and prey predation risk. Anim. Behav. 50,
- **554** 465-473.

- 555 Krebs, J.R., 1978. Optimal foraging: decision rules for predators, in: Krebs, J.R., Davies,
- 556 N.B. (Eds.), Behavioural Ecology: An Evolutionary Approach. Blackwell Scientific
- 557 Publications, Oxford, pp. 23-63.
- Lamprecht, J., 1978. On diet, foraging behaviour and interspecific food competition of
- jackals in the Serengeti National Park, East Africa. Zeitschrift fur Saugetierkunde 43, 210-223.
- 561 Lanszki, J., Heltai, M., Szabó, L., 2006. Feeding habits and trophic niche overlap between
- sympatric golden jackal (Canis aureus) and red fox (Vulpes vulpes) in the Pannonian
- 563 ecoregion (Hungary). Can. J. Zool. 84, 1647-1656.
- Lanszki, J., Kurys, A., Heltai, M., Csányi, S., Ács, K., 2015. Diet composition of the golden
- jackal in an area of intensive big game management. Ann. Zool. Fenn. 52, 243-255.
- Lawson, D., 1989. The effects of predators on sheep farming in Natal an opinion survey. SA
- 567 J. Wildl. Res. 19, 4-10.
- 568 Linnell, J.D.C., Strand, O., 2000. Interference interactions, co-existence and conservation of
- 569 mammalian carnivores. Diversity and Distribution 6, 169-176.
- Loveridge, A.J., Macdonald, D.W., 2002. Habitat ecology of two sympatric species of jackalsin Zimbabwe. J. Mammal. 83, 599-607.
- 572 Loveridge, A.J., Macdonald, D.W., 2003. Niche separation in sympatric jackals (*Canis*
- 573 *mesomelas* and *Canis adustus*). J. Zool. 259, 143-153.
- 574 Lyngdoh, S., Shrotriya, S., Goyal, S.P., Clements, H., Hayward, M.W., Habib, B., 2014. Prey
- 575 preferences of the snow leopard (*Panthera uncia*): regional diet specificity holds global
- significance for conservation. PLoS ONE 9, e88349.
- 577 Macdonald, D.W., 1979. The flexible social system of the golden jackal, *Canis aureus*.
- 578 Behav. Ecol. Sociob. 5, 17-38.
- 579 Macdonald, D.W., Creel, S., Mills, M.G.L., 2004a. Canid society, in: Macdonald, D.W.,
- 580 Sillero-Zubiri, C. (Eds.), The Biology and Conservation of Wild Canids. Oxford University
- 581 Press, Oxford, pp. 85-106.
- 582 Macdonald, D.W., Loveridge, A.J., Atkinson, R.P.D., Macdonald, D.W., Sillero-Zubiri, C.,
- 583 2004b. Jackals: a comparative study of side-striped jackals in Zimbabwe: the influence of
- habitat and congeners, The Biology and Conservation of Wild Canids. Oxford University
- 585 Press, Oxford, pp. 255-270.
- 586 Markov, G., Lanszki, J., 2012. Diet composition of the golden jackal, *Canis aureus* in an
- agricultural environment. Folia Zoologica 61, 44.

- 588 McKenzie, A., 1997. Black-backed jackal *Canis mesomelas.*, in: Mills, M.G.L., Hes, L.
- (Eds.), The Complete Book of African Mammals. Struik, Cape Town, pp. 198-199.
- 590 McShane, T.O., Grettenberger, J.F., 1984. Food of the golden jackal (*Canis aureus*) in central
- 591 Niger. African Journal of Ecology 22, 49-53.
- 592 Mills, M.G.L., 1992. A comparison of methods used to study food habits of large African
- 593 carnivores, in: McCulloch, C., Barret, R.H. (Eds.), Wildlife 2001: Populations. Elsevier,
- 594 London, pp. 1112-1123.
- 595 Minnie, L., Gaylard, A., Kerley, G.I.H., 2016. Compensatory life-history responses of a
- mesopredator may undermine carnivore management efforts. J. Appl. Ecol. 53, 379-387.
- 597 Moehlman, P.D., 1983. Socioecology of silverbacked and golden jackals (Canis mesomelas
- and Canis aureus). Advances in the Study of Mammalian Behavior 7, 423-453.
- 599 Moehrenschlager, A., List, R., Macdonald, D.W., 2007. Escaping intraguild predation:
- 600 Mexican kit foxes survive while coyotes and golden eagles kill Canadian swift foxes. J.
- 601 Mammal. 88, 1029-1039.
- Mukherjee, S., Goyal, S.P., Johnsingh, A.J.T., Pitman, M.R.P.L., 2004. The importance of
- rodents in the diet of jungle cat (*Felis chaus*), caracal (*Caracal caracal*) and golden jackal
- 604 (*Canis aureus*) in Sariska Tiger Reserve, Rajasthan, India. J. Zool. 262, 405-411.
- Nowak, R.M., 1999. Walker's Mammals of the World., Sixth ed. The Johns Hopkins
- 606 University Press, Baltimore.
- Palomares, F., Caro, T.M., 1999. Interspecific killing among mammalian carnivores. The
- 608American Naturalist 153, 492-508.
- 609 Petrunenko, Y.K., Montgomery, R.A., Seryodkin, I.V., Zaumyslova, O.Y., Miquelle, D.G.,
- 610 Macdonald, D.W., 2015. Spatial variation in the density and vulnerability of preferred prey in
- 611 the landscape shape patterns of Amur tiger habitat use. Oikos, n/a-n/a.
- 612 Pyke, G.H., 1984. Optimal foraging theory: a critical review. Annual review of ecology and
- 613 systematics 15, 523-575.
- 614 Pyke, G.H., Pulliam, H.R., Charnov, E.L., 1977. Optimal foraging: a selective review of
- 615 theory and tests. Quart. Rev. Biol. 52, 137-154.
- 616 R Core Development Team, 2008. R: A Language and Environment for Statistical
- 617 Computing. R Foundation for Statistical Computing, Vienna, Austria.
- Radloff, F.G.T., du Toit, J.T., 2004. Large predators and their prey in a southern African
- savanna: a predator's size determines its prey size range. J. Anim. Ecol. 73, 410-423.
- 620 Rowe-Rowe, D., 1975. Predation by black-backed jackals in a sheep-farming region of Natal.
- Journal of the Southern African Wildlife Management Association 5, 79-81.

- Rowe-Rowe, D.T., 1976. Food of the black-backed jackal in nature conservation and farming
- areas in Natal. African Journal of Ecology 14, 345-348.
- 624 Rueness, E.K., Asmyhr, M.G., Sillero-Zubiri, C., Macdonald, D.W., Bekele, A., Atickem, A.,
- 625 Stenseth, N.C., 2011. The cryptic African wolf: *Canis aureus lupaster* is not a golden jackal
- and is not endemic to Egypt. PLoS One 6, e16385.
- 627 Rutkowski, R., Krofel, M., Giannatos, G., Ćirović, D., Männil, P., Volokh, A.M., Lanszki, J.,
- Heltai, M., Szabó, L., Banea, O.C., Yavruyan, E., Hayrapetyan, V., Kopaliani, N., Miliou, A.,
- 629 Tryfonopoulos, G.A., Lymberakis, P., Penezi, A., Pakeltyt, G., Suchecka, E., Bogdanowicz,
- 630 W.a., 2015. A European Concern? Genetic Structure and Expansion of Golden Jackals
- 631 (<italic>Canis aureus</italic>) in Europe and the Caucasus. PLoS ONE 10, e0141236.
- 632 Selva, N., Fortuna, M.A., 2007. The nested structure of a scavenger community. Proceedings
- of the Royal Society of London (Series B) 274, 1101-1108.
- 634 Sillero-Zubiri, C., Tattersall, F.H., Macdonald, D.W., 1995. Bale Mountains rodent
- 635 communities and their relevance to the Ethiopian wolf (*Canis simensis*). African Journal of
- 636 Ecology 33, 301-320.
- 637 Sinclair, A.R.E., Mduma, S., Brashares, J.S., 2003. Patterns of predation in a diverse
- 638 predator-prey system. Nature 425, 288-290.
- 639 Stokes, V.L., Pech, R.P., Banks, P.B., Arthur, A.D., 2004. Foraging behaviour and habitat use
- 640 by Antechinus flavipes and Sminthopsis murina (Marsupialia: Dasyuridae) in response to
- 641 predation risk in eucalypt woodland. Biol. Conserv. 117, 331-342.
- Tambling, C.J., Minnie, L., Meyer, J., Freeman, E.W., Santymire, R.M., Adendorff, J.,
- 643 Kerley, G.I., 2015. Temporal shifts in activity of prey following large predator
- reintroductions. Behav. Ecol. Sociob. 69, 1153-1161.
- Trouwborst, A., Krofel, M., Linnell, J.D.C., 2015. Legal implications of range expansions in
- 646 a terrestrial carnivore: the case of the golden jackal (Canis aureus) in Europe. Biodiv.
- 647 Conserv. 24, 2593-2610.
- Tuyttens, F.A.M., Delahay, R.J., Macdonald, D.W., Cheeseman, C.L., Long, B., Donnelly,
- 649 C.A., 2000. Spatial perturbation caused by a badger (Meles meles) culling operation:
- 650 implications for the function of territoriality and the control of bovine tuberculosis
- 651 (Mycobacterium bovis). J. Anim. Ecol. 69, 815-828.
- Van de Ven, T.M.F.N., Tambling, C.J., Kerley, G.I.H., 2013. Seasonal diet of black-backed
- jackal in the Eastern Karoo, South Africa. J. Arid Environ. 99, 23-27.
- Wyman, J., 1967. The jackals of the Serengeti. Animals 10, 79-83.

- 655 Yom-Tov, Y., Ashkenazi, S., Viner, O., 1995. Cattle predation by the golden jackal *Canis*
- *aureus* in the Golan Heights, Israel. Biol. Conserv. 73, 19-22.

### Tables

Table 1. Preference status (P/A; where – denotes significantly avoided, + significantly preferred, and ~ killed in accordance with relative abundance), mean Jacobs's index value of each jackal prey species, number of studies recording it as potential prey ( $n_{present}$ ) and actual prey ( $n_{kill}$ ), preference test statistics via either *t*-tests or sign tests, mean proportional abundance and kills of each prey species, body mass (three-quarters of adult female), and categories of herd size, main habitat, potential threat to black-backed and Eurasian golden jackals, and ungulate birthing behaviour (H – hider; F – follower; O - other) of black-backed jackal prey. Scientific names are based on the IUCN Red List. Species names with (no kills) refers to data where studies with no kills of this species were reported. An asterisk (\*) refers to species likely to be significantly avoided with a larger sample size.

Species	Scientific name	P/A	Jacobs' index (+- S.E.)	<b>n</b> <sub>present</sub>	n <sub>kill</sub>	t/Sign test	d.f.	р	Abundance	Kills	Body mass (kg)	Herd size / Habitat / Threat / Birthing
a) Black-backed jack	al											
Aardwolf	Proteles cristatus	-	-0.78 +/- 0.22	9	1	1	9	0.04	0.01 +/- 0.00	0.01 +/- 0.01	6	2 / 2 / 0 / O
Baboon	Papio spp.		-1 +/- 0	2	0				0.01 +/- 0.01	0 +/- 0	12	5 / 2 / 2 / O
Birds		+	0.83 +/- 0.15	4	4	5.66	3	0.01	0.07 +/- 0.05	0.45 +/- 0.12	1	5 / 1 / 0 / O
Blesbok	Damaliscus dorcas phillipsi	-	-0.56 +/- 0.13	16	9	-4	15	0.001	0.04 +/- 0.01	0.01 +/- 0.00	53	3 / 1 / 1 / F
Bontebok	Damaliscus dorcas dorcas		-1	1	0				0.01	0 +/- 0		
Buffalo	Syncerus caffer	-	-0.74 +/- 0.12	16	5	-6.01	15	< 0.001	0.05 +/- 0.01	0.02 +/- 0.01	432	5 / 2 / 2 / F
Bushbuck	Tragelaphus scriptus	~	-0.06 +/- 0.15	27	18	-0.403	26	0.69	0.04 +/- 0.01	0.13 +/- 0.04	23	1/3/1/H
Bushbuck (no kills)		+	0.41 +/- 0.10	18	18	4.23	17	< 0.001				
Bushpig	Potamochoerus larvatus	~	-0.06 +/- 0.55	4	2	2	4	1	0.01 +/- 0.01	0.02 +/- 0.02	46	3 / 3 / 1 / O

Cattle	Bos taurus	~*	-1 +/- 0	4	0	0	4	0.125	0.03	0 +/- 0	235	3 / 1.5 / 2 / H
Dogfish			-0.67 +/- 0.33	2	1				0.02 +/- 0.01	0.01 +/- 0.01	0.66	5 / 1 / 0 / O
Duiker, blue	Cephalophus monticola		-1	1	0				0.01	0		
Duiker, common	Sylvicapra grimmia	~	-0.09 +/- 0.18	20	12	12	20	0.503	0.02 +/- 0.01	0.05 +/- 0.02	16	1 / 2.5 / 1 / H
Duiker, common (no kills)		+	0.51 +/- 0.12	12	12	4.15	11	0.002	0.01	0		
Eland	Tragelaphus oryx	-	-0.82 +/- 0.09	24	5	5	24	0.007	0.11 +/- 0.02	0.02 +/- 0.02	345	5 / 2 / 2 / H
Elephant	Loxodonta africana	~*	-1	4	0	0	4	0.125	0.02	0 +/- 0		
Gemsbok	Oryx gazella	~	-0.36 +/- 0.15	14	9	9	14	0.424	0.04 +/- 0.01	0.04 +/- 0.01	158	4 / 1 / 2 / H
Giraffe	Giraffa camelopardalis	-	-1 +/- 0	12	0	0	12	< 0.001	0.03 +/- 0.01	0 +/- 0	550	3 / 2 / 2 / H
Goat	Capra hircus	~*	-1 +/- 0	3	0	0	3	0.25	0.06	0 +/- 0	45	3 / 1.5 / 1 / H
Grysbok, Cape	Raphicerus melanotis		0 +- 1	2	1				0.01 +/- 0.01	0.01 +/- 0.01	7	1 / 2.5 / 0 / H
Grysbok, Sharpe's	Raphicerus sharpei		0.79	1	1				0.001	0.01		
Hare, Cape	Lepus capensis	-	-0.55 +/- 0.06	3	3	-6.161	2	0.025	0.18	0.06 +/- 0.01	4	1 / 1.5 / 0 / O
Hare, scrub	Lepus saxatilis		-0.63 +/- 0.37	2	1				0.07 +/- 0.04	0.01 +/- 0.01	4	1 / 1.5 / 0 / O
Hares		-	-0.42 +/- 0.13	8	8	- 2.5351	7	0.039	0.24 +/- 0.03	0.12 +/- 0.02	4	1 / 1.5 / 0 / O
Hartebeest, red	Alcephalus busephalus	-	-0.78 +/- 0.10	21	5	2	21	< 0.001	0.07 +/- 0.01	0.02 +/- 0.01	95	4 / 1.5 / 1 / H
Hippopotamus	Hippopotamus amphibious		-1	1	0				0	0		
Impala	Aepyceros melampus	~	-0.24 +/- 0.20	17	14	6	17	0.332	0.29 +/- 0.06	0.26 +/- 0.10	30	4 / 2 / 1 / H
Klipspringer	Oreotragus oreotragus		-1 +/- 0	2	0				0.01 +/- 0.01	0 +/- 0	10	2.5 / 3 / 0 / H
Kudu	Tragelaphus strepsiceros	-	-0.59 +/- 0.09	31	22	5	31	< 0.001	0.23 +/- 0.04	0.07 +/- 0.02	135	3 / 2 / 2 / H
Lagomorphs	-	-	-0.48 +- 0.09			-5.28	12	< 0.001				
Lechwe	Kobus leche		-1	1	0				0.001	0		
Livestock		~	-0.61 +- 0.20			1	10	0.343				
Mussels			-0.60	1	1				0.05	0.01		
Nyala	Tragelaphus angasi		-1 +/- 0	2	0				0.01 +/- 0.00	0 +/- 0	47	3 / 2 / 2 / H
Oribi	Ourebia ourebi		0.20 +/- 0.69	2	2				0.06 +/- 0.06	0.03 +/- 0.01	14	2 / 1 / 1 / H
Ostrich	Struthio camelus	~*	-1 +/- 0	4	0	0	4	0.125	0.01 +/- 0.00	0 +/- 0	70	3 / 1.5 / 2 / O

				_								
Reedbuck, common	Redunca arundinum	~*	-1 +/- 0	5	0				0.01 +/- 0.00	0 +/- 0	32	3/3/1/H
Reedbuck, mountain	Redunca fulvorifula	~	-0.67 +/- 0.33	3	1	3	1	1	0.07 +/- 0.04	0.05 +/- 0.05	23	3/3/1/H
Rhebuck, grey	Pelea capreolus		0.33	1	1				0.23	0.37		
Roan	Hippotragus equinus		-1	1	0				0.01	0		
Rodents		~*	-0.97 +/- 0.03	4	4	0	4	0.125	0.91 +/- 0.06	0.08 +/- 0.02	0.02	5 / 1.5 / 0 / O
Sable	Hippotragus niger		-1 +/- 0	2	0				0.01 +/- 0.00	0 +/- 0	180	4 / 2 / 2 / H
Seal/dolphin			0.85 +/- 0.05	2	2				0.02 +/- 0.00	0.20 +/- 0.06		
Sheep	Ovis aries	~	0.29 +/- 0.09	3	3	3.40	2	0.077	0.29	0.43 +/- 0.04	23	5 / 1.5 / 0 / F
Small mammals		-	-0.74 +- 0.06			-12	14	< 0.001			0.03	
Springbok	Antidorcas marsupialis	~	-0.24 +/- 0.14	24	15	11	24	0.839	0.11 +/- 0.03	0.12 +/- 0.03	26	5 / 1 / 1 / H
Springbok (no kills)		+	0.22 +/- 0.09	15	15	2.34	14	0.035	0.17 +/- 0.04	0.20 +/- 0.04		
Springhare	Pedetes capensis	-	-0.65 +/- 0.07	11	11	-9.79	10	< 0.001	0.22 +/- 0.03	0.06 +/- 0.01	2	1 / 2 / 0 / H
Steenbok	Raphicerus campestris	~	-0.14 +/- 0.18	19	14	7	19	0.359	0.10 +/- 0.03	0.04 +/- 0.01	8	1.5 / 1.5 / 0 / H
Suids		-	-0.64 +- 0.10			4	37	< 0.001				
Tsessebe	Damaliscus lunatus	~*	-1 +/- 0	3	0				0.01 +/- 0.00	0 +/- 0	90	3 / 2 / 1 / H-F
Warthog	Phacochoerus africanus	-	-0.70 +/- 0.08	32	16	3	32	< 0.001	0.14 +/- 0.03	0.03 +/- 0.01	45	3/2/2/0
Waterbuck	Kobus ellipsiprymnus	~	-0.49 +/- 0.26	8	3	3	8	0.727	0.01 +/- 0.00	0.01 +/- 0.01	188	3.5 / 2 / 2 / H
Wildebeest, black	Connochaetes gnou	-	-1 +/- 0	13	0	0	13	< 0.001	0.02 +/- 0.00	0 +/- 0	100	4 / 1 / 1 / F
Wildebeest, blue	Connochaetes taurinus	-	-0.92 +/- 0.06	11	2	0	11	< 0.001	0.13 +/- 0.02	0.01 +/- 0.00	135	5 / 1 / 1 / F
Zebra, mountain	Equus zebra		-1	1	0				0	0		
Zebra, plains	Equus quagga	-	-0.88 +/- 0.05	17	6	0	17	< 0.001	0.08 +/- 0.02	0.01 +/- 0.00	175	3 / 2 / 2 / F
b) Eurasian golden jackal												
Badger	Meles meles		-0.33 +- 0.50	3	1	-0.661	2	0.576	0.01 +- 0.01	0.01 +- 0.01	10	1 / 2
Birds			-0.41 +- 0.11									
Blackbuck	Antilope cervicapra		-0.02 +- 0.98	2	1				0.02 +- 0.01	0.19 +- 0.19	28	4 / 1
Cattle	Bos taurus		-0.34 +- 0.28	5	4	-1.233	4	0.285	0.28 +- 0.06	0.18 +- 0.06	235	3 / 1.5
Deer spp.		-	-0.57 +- 0.04	3	3	-13.84	2	0.005	0.21 +- 0.11	0.07 +- 0.05		
Deer, chital	Axis axis		-0.14 +- 0.14	5	5	-0.985	4	0.380	0.38 +- 0.08	0.33 +- 0.09	30	4 / 1.5
, ,						-		-				

Deer, fallow/roe			-0.25 +- 0.10	3	3	-2.541	2	0.126	0.03 +- 0.01	0.02 +- 0.01	22.5	3 / 2
Deer, fallow/roe/red			0.20 +- 0.10	4	4	2.020	3	0.137	0.02 +- 0.01	0.03 +- 0.01		
Deer, red	Cervus elaphus	-	-0.76 +- 0.07	3	3	-11.26	3	0.001	0.02 +- 0.01	0.04 +- 0.02	130	3 / 3
Deer, roe	Capreolus capreolus		-0.39 +- 0.32	5	5	-1.200	4	0.296	0.03 +- 0.01	0.06 +- 0.01	15	3 / 2
Deer, sambar	Rusa unicolor		-0.31 +- 0.13	6	6	-2.368	5	0.064	0.11 +- 0.02	0.07 +- 0.03	200	3.5 / 2
Donkey	Equus asinus		-1 +- 0						0.08	0.01	160	3 / 1
Gaur	Bos gaurus		-0.92						0.15	0.01	650	3/3
Goat	Capra hircus		-0.44						0.08	0.03	24	4 / 1
Hare	Lepus spp.		0.29 +- 0.37	3	3	0.783	2	0.515	0.11 +- 0.09	0.09 +- 0.03	4	1 / 1
Hare, brown	Lepus europaeus	+	0.44 +- 0.12	5	5	3.516	4	0.025	0.01 +- 0.01	0.01 +- 0.01	4	1 / 1
Horse	Equus ferus		-1						0.02	0.01		
Invertebrates			-0.85									
Lagomorphs			0.38 +- 0.14				8	0.688				
Livestock			-0.49 +- 0.18				10	0.289				
Monkey, langur	Semnopithecus entellus	-	-0.66 +- 0.18	4	3	-3.742	3	0.033	0.17 +- 0.10	0.03 +- 0.01	5	5 / 2
Mule			-1 +- 0	1	0				0.02	0.01	190	1 / 1
Nilgai	Boselaphus tragcamelus		0.18 +- 0.32	5	5		5	1.000	0.09 +- 0.03	0.17 +- 0.10	169	4 / 2
Pheasant	Chrysolophus spp.	-	-0.58 +-0.10	13	10	-5.680	12	< 0.001	0.04 +- 0.02	0.05 +- 0.02	5	2 / 2
Rodent			0.36 +- 0.13	3	3	2.880	2	0.103	0.09 +- 0.06	0.20 +- 0.13	0.3	1 / 2
Sheep	Ovis aries		-0.26						0.62	0.73		
Small mammals		-	-0.31 +- 0.12	13	11	-2.533	12	0.026	0.68 +- 0.07	0.76 +- 0.07	0.025	1 / 2
Tahr, Nilgiri	Nilgiritragus hylocrius		-0.99	1	1				0.74	0.01	80	4 / 2
Ungulates			-0.14 +-0.10			-1.419	30	0.166				
Wild boar	Sus scrofa		-0.06 +- 0.14	18	11	-0.390	17	0.701	0.06 +- 0.02	0.09 +- 0.03	47	3 / 2.5

Table 2. Model selection statistics for the top ten models of the drivers of prey

selection in a) black-backed and b) Eurasian golden jackals.

Intercept	Abundance	Body mass	Habitat	Herd size	Threat	Birthing strategy	d.f.	AIC <sub>c</sub>	ΔAIC <sub>c</sub>	Akaike's weight
Black-backed jackal										
-0.322					-0.215		3.0	57.757	0.000	0.149
-0.424		-0.001					3.0	58.043	0.285	0.130
-0.332		-0.001			-0.138		4.0	59.219	1.462	0.072
-0.271	-0.322				-0.233		4.0	59.839	2.082	0.053
-0.267				-0.021	-0.203		4.0	60.112	2.355	0.046
-0.306			-0.009		-0.214		4.0	60.242	2.485	0.043
-0.357		-0.001		-0.023			4.0	60.365	2.608	0.041
-0.542							2.0	60.382	2.625	0.040
-0.406	-0.151	-0.001					4.0	60.439	2.681	0.039
-0.366		-0.001	-0.032				4.0	60.465	2.708	0.039
Sum of Akaike's weights $(w_i)$	0.240	0.500	0.220	0.240	0.560	0.060				
Model-averaged parameter estimates	-0.052	-0.001	-0.006	-0.006	-0.110	0.446				
Eurasian golden jackal										
-0.091		-0.002					3.0	24.890	0.000	0.320
-0.246							2.0	25.516	0.626	0.234
-0.102				-0.056			3.0	27.937	3.047	0.070
0.062		-0.002	-0.086				4.0	27.978	3.088	0.068
-0.036		-0.002		-0.023			4.0	28.153	3.263	0.063
-0.067	-0.161	-0.002					4.0	28.155	3.265	0.063
-0.132			-0.065				3.0	28.300	3.410	0.058
-0.237	-0.071						3.0	28.415	3.525	0.055
-0.040			-0.041	-0.052			4.0	31.249	6.359	0.013
-0.089	-0.087			-0.056			4.0	31.275	6.385	0.013
Sum of Akaike's weights $(w_i)$	0.160	0.540	0.170	0.180						
Model-averaged parameter estimates	-0.019	-0.001	-0.013	-0.007						

Table 3. Model selection statistics for the segmented model to determine preferred and accessible prey weight ranges of a) black-backed and b) Eurasian golden jackals following Clements *et al.* (2014). Breakpoints refer to the number of slope changes within the segmented model and they are ranked according to Akaike's weights.

Breakpoints	AICc	ΔAIC <sub>c</sub>
a) Black-back	ed jackal	
2	45.564	0
4	47.581	2.017
3	47.795	2.231
5	47.795	2.231
1	77.110	31.55

b) Eurasian golden jackal

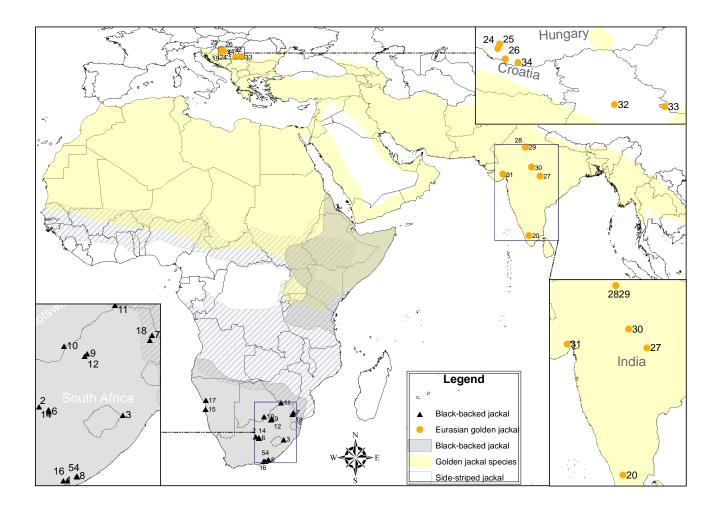
3	21.588	0
4	23.467	1.879
5	23.467	1.879
2	28.280	6.692
1	28.98	7.388

#### **Figures**

- Fig. 1. Distribution map of the jackals with the locations of study sites that provided data on jackal diet and prey availability that were used in this study. Note that the distribution maps come from the IUCN Red List that have not yet been updated to reflect the two species of golden jackal (Jhala and Moehlman, 2008), however the African distribution of golden jackal reflects that of *Canis anthus* while the Eurasian distribution reflects that of *C. aureus*.
- Fig. 2. Prey preferences of a) black-backed and b) golden jackals according to Jacobs' index.Black bars represent significantly preferred species and white bars significantly avoided species. Species in grey are consumed in accordance with their relative abundance.
- Fig. 3. Relationships between the number of prey species present at a site and a) the number preferred and b) the number killed. There was no significant difference in the number of species killed or preferred between each jackal species ( $t_{22} < 0.67$ , p > 0.40 for both).
- Fig. 4. Relationships between the most strongly supported variables explaining prey selection in a) black-backed jackals and b) Eurasian golden jackals based on the generalised linear modelling (Table 2). The insets show the loess smooth relationship over a subset of prey body masses. Grey shading represented the 95 percentile confidence interval.
- Fig. 5. Segmented models of the preferred and accessible weight ranges of a) black-backed and b) Eurasian golden jackals. The x-axis shows the rank of species body mass and

the actual body mass this refers to the actual body mass at the segmented model breakpoints.

Fig. 6. The effect of the presence of apex predators on the prey selection by black-backed jackals. Stars show species with significant differences in prey selection (Jacobs' index) at sites with and without apex predators present. A two-way ANOVA revealed there was a significant difference in Jacobs' index values between birth strategies ( $F_{1, 30} = 10.110$ , p = 0.003), but not in the effect of apex predators ( $F_{1, 30} = 0.056$ , p = 0.815) or the interaction term ( $F_{1, 30} = 0.129$ , p = 722).





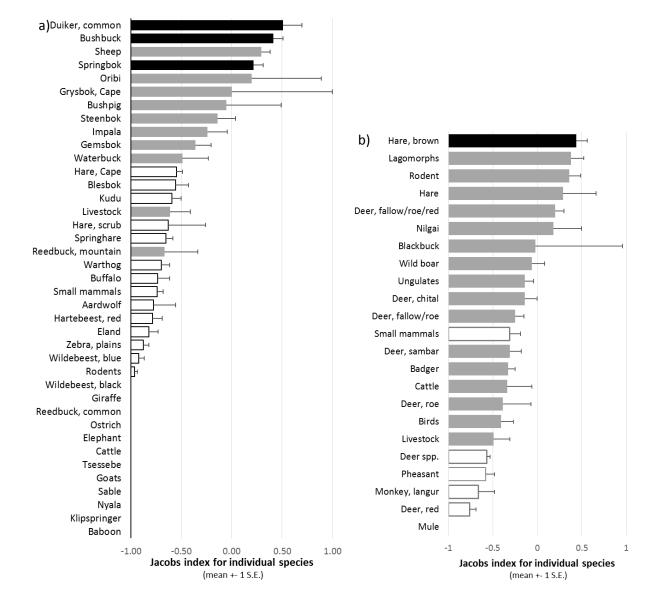


Fig. 2

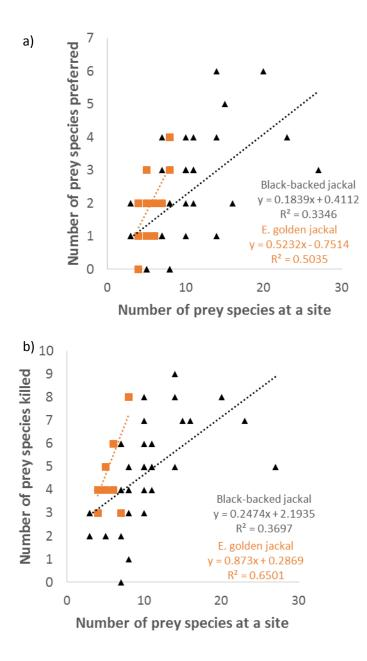
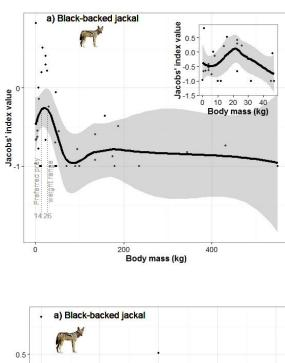
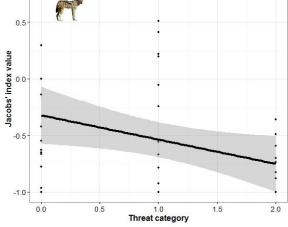


Fig. 3





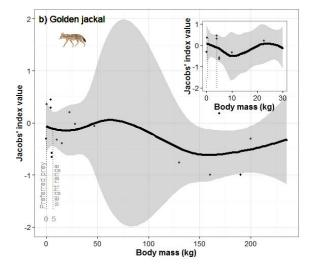


Fig. 4

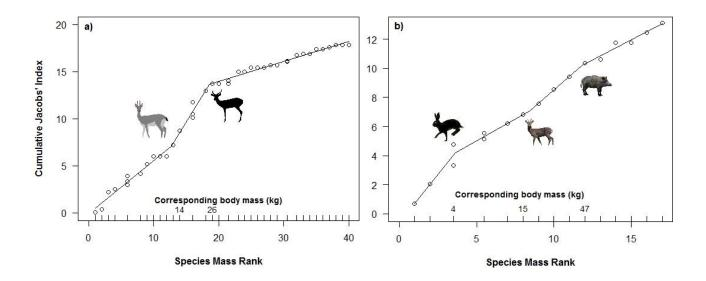


Fig. 5

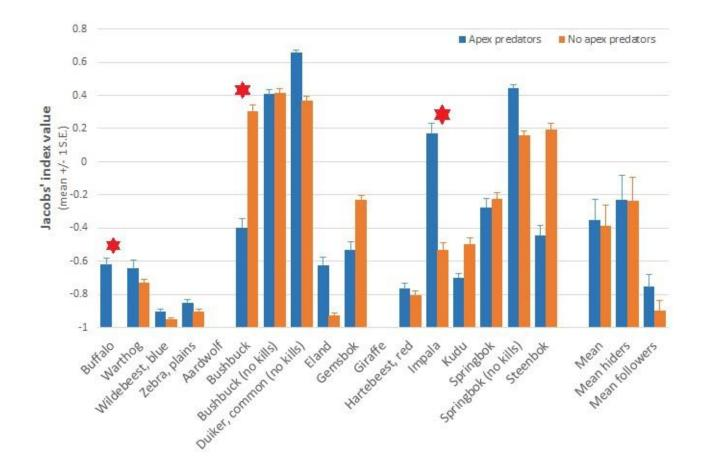


Fig. 6